Nagoya University Admission Fee Exemption and Deferred Payment Fee Application Form [For Graduate Students and Privately financed international students]

To: the President of Nagoya University

2022 (year)

(month)

(day)

I hereby apply for Admission Fee Exemption and Deferred Payment Fee of FY2022 with required documents attached.

6	ible	for Admission Fee Exemption
<u>D,</u>	3, a	and ⑤ can only be selected if your financial supporter has lived or is still living in Japan during the specified period.
(① S	tudent who have lost a main financial sponsor within a year before the admission.
(② S	tudent or main financial sponsor have suffered from disaster.
(③ S H	tudent or main financial sponsor have suffered from one with any of followed. /eligible: flood July 2018, lokkaido Eastern earthquake 2018, storm August and September 2019, heavy rain July 2020.
	<u>4</u> (Graduate Student only) Unable to pay cause of Financial difficult
T	(Undergraduate Student only) Those who have two or more of the following items 1) to 5) as of October 1, 2022.
ı		1) The financial supporter is under medical treatment for more than 6 months due to illness or accident.
ı		2) The financial supporter is a disabled person.
(5	3) The financial supporter has lost his/her job or the company he/she manages has gone bankrupt within one year prior to enrollment.
ı		4) A household on welfare
		5) A single parent
	erre	d Payment of Admission Fee tick at least one item from 1) to 5) if you tick ②.
2 6		Inable to pay admission fee cause of Financial difficult
Ple	① L	Inable to pay admission fee cause of Financial difficult
Ple	① L	
Ple	① L	Inable to pay admission fee cause of Financial difficult Undergraduate Student only) Those who have one or more of the following items 1) to 5) as of October 1, 2022.
Ple	① L	Inable to pay admission fee cause of Financial difficult Undergraduate Student only) Those who have one or more of the following items 1) to 5) as of October 1, 2022. 1) The financial supporter is under medical treatment for more than 6 months due to illness or accident.
Ple	① L	Inable to pay admission fee cause of Financial difficult Undergraduate Student only) Those who have one or more of the following items 1) to 5) as of October 1, 2022. 1) The financial supporter is under medical treatment for more than 6 months due to illness or accident. 2) The financial supporter is a disabled person. 3) The financial supporter has lost his/her job or the company he/she manages has gone bankrupt within one

1. Application category (Please tick only one application category that applies.)

1	免除(免除申請資格がある者のみ) / Exemption	Grace for payment until the result is announced. After consideration, in case you have been unsuccessful in your application. You need to pay by the due date within 20 days.
2	免除及び判定後の徴収猶予(免除申請資格がある者のみ) / Exemption and Deferred Payment	Grace for payment until the result is announced. After consideration you will be notified due date of required payment. End of September (For April Admission) End of next February (For October Admission).
3		Grace for payment until the result is announced. After consideration in case your application successfully accepted, you may have notified the due date of payment. End of September (For April Admission) End of next February (For October Admission)

2. Application Type (Please tick only one application type that applies.)

一般学生 /General student	独立生計/Self-supported student	私費外国人留学生 /International student	

3. Applicant information

フリカ・ナ	/Furigana		Student Numb		Month and year of entry		
	情者氏名 Name				April • Octo	(Year) ober Entr	y •Transfer
所属		Schoool		Department			
Faculty		Graduate School		Major	Master course	Doctoral Course	Grade

4. Confirmation (Please be sure to ✓ all items.)

1		The application for the admission fee exemption or deferred payment also serves as the application for the	
L	W	exemption of the tuition fee.	l
	$\sqrt{}$	If you submit this application form, you must register on the tuition exemption application system during the period of October 13-24 (17:00), 2022.Please refer to the Nagoya University website for the application method, submission period, and submission address.Applications for admission fee exemption (deferred payment) and tuition fee exemption will not be approved after the application period.	
		Please tick either $\widehat{\mathbb{T}}$ or $\widehat{\mathbb{Q}}$ that apply.	
I.	1	①In addition to this document, I submit a Income Certificate of "all household supporters" for the year 2022 (2021).*Issued by the Ward Office where the resident is registered as of January 1, 2022.	
	\ <u>'</u>	②I'm a international student, and as of January 1, 2022, my family's financial supporter is not registered as a resident in Japan, so I cannot get a Income Certificate for the 2022 (2021).	

*financial supporter

General student	father and mother, or person who support household on behalf of father and mother
Self-Supporting student	Applicant (and spouse)
I International student	Applicant (and spouse)*If your parents live in Japan, your parents certificate should be submitted.

Nagoya University Admission Fee Exemption and Deferred Payment Fee Application Form [For Graduate Students and Privately financed international students]

To: the President of Nagoya University

2022 (year) 10 (month) 1 (day)

Please enter the creation date.

I hereby apply for Admission Fee Exemption and Deferred Payment Fee of FY2022 with required documents attached.

 and 5 can only be selected if your financial 	supporter has lived or is still living in Japan during the specified period.
🕦 Student who have lost a main financi	al sponsor within a year before the admission.
Student or main financial sponsor ha	ve suffered from disaster
	ve suffered from one with any of followed. /eligible: flood July 2018, form August and September 2019, heavy rain July 2020.
(Graduate Student only) Unable to pa	
1) The financial supporter is under 2) The financial supporter is a dis	who have two or more of the following items 1) to 5) as of April 1, 2022. er medical treatment for more than 6 months due to illness or accident. sabled person. st his/her job or the company he/she manages has gone bankrupt within
arred Dayment of Admission Eee	
erred Payment of Admission Fee ase tick at least one item from 1) to 5) if:	
ase tick at least one item from 1) to 5) if Unable to pay admission fee cause o	f Financial difficult
ase tick at least one item from 1) to 5) if	f Financial difficult who have one or more of the following items 1) to 5) as of April 1, 2022.
ase tick at least one item from 1) to 5) if 1 1) Unable to pay admission fee cause of (Undergraduate Student only) These 1) The financial supporter is under	Finapoid difficult who have one or more of the following items 1) to 5) as of April 1, 2022. r medical treatment for more than 6 months due to illness or accident
ase tick at least one item from 1) to 5) if Unable to pay admission fee cause of (Undergraduate Student only) Those 1) The financial supporter is undergraduate. 2) The financial supporter is a discovered to the support of the support	Finapoid difficult who have one or more of the following items 1) to 5) as of April 1, 2022. r medical treatment for more than 6 months due to illness or accident
ase tick at least one item from 1) to 5) if Unable to pay admission fee cause of (Undergraduate Student only) Incose 1) The financial supporter is undergraduate. The financial supporter is a displayed to the financial supporter has los	Financial difficult who have one or more of the following items 1) to 5) as of April 1, 2022. From the following items 1 in the following items 2
Dunable to pay admission fee cause of the ca	Financial difficult who have one or more of the following items 1) to 5) as of April 1, 2022. From the following items 1 in the following items 2

	1	1	免除(免除申請資格がある者のみ) / Exemption	Grace for payment until the result is announced. After consideration, in case you have been unsuccessful in your application. You need to pay by the due date within 20 days.
/		2)	免除及び判定後の徴収猶予(免除申請資格がある者のみ) / Exemption and Deferred Payment	Grace for payment until the result is announced. After consideration you will be notified due date of required payment. End of September (For April Admission) End of next February (For October Admission).
		3	徴収猶予(免除申請資格または徴収猶予申請資格がある者のみ) / Deferred Payment	turace for payment until the result is announced. After consideration in gase your application successfully accepted, you may have notified the due date of payment. End of September (For April Admission) End of next Eebruary (For October Admission)

2. Application Type (Please tick only one application type that applies.)

一般学生 /General student 独立生計/Self-supported student 私對外国人留学生 /International student

3. Applicant information

フリカナ /Furigana					Student Number *University use only		Month and year of entry		
	青者氏名 Name	Meidai Taro				2022 April • Octo	(Year) Entr	•Transfer	
所属 Faculty	Huma	nities	Schoool	Humanit	ties	Department			
racuity			Graduate School			Major	Master course	Doctoral Course	Grade

4. Confirmation (Please be sure to ✓ all items.)

The application for the admission fee exemption or deferred payment also serves as the application for the exemption of the tuition fee.

If you submit this application form, you must register on the tuition exemption application system during the period of October 13-24 (17:00), 2022. Please refer to the Nagoya University website for the application method, submission period, and submission address Applications for admission fee exemption (deferred payment) and tuition fee exemption will not be approved after the application period.

Please tick either ① or ② that apply.

On addition to this document, I submit a Income Certificate of "all household supporters" for the year 2022 (2021).*Issued by the Ward Office where the resident is registered as of January 1, 2022.

②I'm a international student, and as of January 1, 2022, my family's financial supporter is not

registered as a resident in Japan, so I cannot get a Income Certificate for the 2022 (2021).
Inancial supporter

General student	father and mother, or person who support household on behalf of father and mother
	Applicant (and spouse)
	Applicant (and spouse)*If your parents live in Japan, your parents certificate should be submitted.

If you wish to be exempted from the admission fee, check one of the boxes ① to ⑤.

*If you are an undergraduate student and choose ⑤, please check at least two of (1) to (5).

If you wish to deferred payment of the admission fee, check one of the boxes ① to ③. *If you are an undergraduate student and choose ②, check at least one of (1) to (5).

Please check the application category from ① to ③. *If you do not meet the qualifications, you cannot apply.

Please check the application category.

*General student:

n the case that apply neither International student nor Self-Supporting student.

*Self-supported student:

- 1. The student (or a spouse must) must have income for which income tax returns are filled and income certificates are issued.
- 2. Must not be a dependent of any family members under the Income Tax Act and Insurance.
- 3. Lives separately from their parents
- 4. Must not receive a financial support from parents (excepting a spouse) "XAII expenses necessary for the applicant (and spouse) to live are covered by themselves without assistance from parents, etc.
- *International student:

Privately-funded international student (VISA status: [Collage student] on the residence card)

Please leave this blank.

Please review the contents of the three confirmation items and check all the boxes.

For the third one, please check either 1 or 2 as well.

*If you apply 1, please have your ward office issue a certificate of taxation of income for 2022 (2021) for all household supporters, and submit it together with this document at the time of submission.

*If you apply 2, please submit only this document.

Admission Fee Exemption / Deferred Payment and Tuition Fee Exemption Application Guidelines Nagoya University FY2022

INTRODUCTION

This is Admission Fee Exemption / Deferred Payment and Tuition Fee Exemption that Nagoya University independently implements.

The target is graduate students, undergraduate privately funded international students, and Japanese undergraduate students enrolled before 2019.

Note that Japanese undergraduate students enrolled after 2020 will be supported by the "Higher Education Study Support System" that the government has been implementing since April 2020.

Even if you are a Japanese undergraduate student enrolled after 2020, you can apply if you meet Nagoya University's original Admission Fee Exemption (Deferred Payment) Application qualification (page 5) or Tuition Fee Exemption Application qualification (page 5).

Regarding application qualifications for Admission Fee Exemption (Deferred Payment) and Tuition Fee Exemption Application for households affected by severe disasters, students of households affected by the target disaster should use the required documents specified in the Admission Fee Exemption (Deferred Payment) and Tuition Fee Exemption Application guidelines. In addition, it is necessary to submit a "Disaster Certificate".

Professionals and those who have exceeded the standard period of study are not eligible for Tuition Fee Exemption in principle, but those who have repeated a year or have exceeded the standard period of study for less than one year may be accepted for some reason.

"Repeating year" means staying in the same grade, and "exceeding the standard period of study" means that the period of enrollment including the period of leave of absence exceeds the regular period of study.

- * The submitted documents will not be returned. Therefore, submit a "copy" as much as possible for documents that can be copied.
- * Make a copy of all the documents to be submitted and keep the copy in a safe place until the result is announced. If there are any corrections, we may ask you to make corrections to the copy and resubmit it.

CONTENTS

INTRODUCTION	0
CONTENTS	0
I . OVERVIEW	0
1. ELIGIBILITY	1
(1) ELIGIBILITY FOR THE ADMISSION FEE EXEMPTION / DEFERRED PAYMENT AND TUITION	FEE
EXEMPTION APPLICATION FOR NEW STUDENTS	1
(2) ELIGIBILITY FOR THE TUITION FEE EXEMPTION APPLICATION FOR NEW STUDENTS	2
(3) ELIGIBILITY FOR THE TUITION FEE EXEMPTION APPLICATION FOR CURRENT STUDENTS	4
2. THE FLOW OF APPLICATION	5
(1) THE FLOW OF APPLICATION FOR THE ADMISSION FEE EXEMPTION OR DEFERRED PAYME	ENT 5
(ア) GRADUATE STUDENTS	5
(イ) PRIVATELY – FINANCED INTERNATIONAL STUDENT	7
(ウ) JAPANESE UNDERGRADUATE STUDENTS	9
(2) THE FLOW OF APPLICATION FOR TUITION FEE EXEMPTION	11
3. NOTES	13
4. RESULT ANNOUNCEMENT	14
(1) RESULTS OF ADMISSION FEE EXEMPTION (DEFERRAL OF COLLECTION) APPLICATION	14
(2) RESULT OF TUITION FEE EXEMPTION APPLICATION	14
5. HANDLING OF PERSONAL INFORMATION	15
6. MAXIMUM INCOME ESTIMATED FOR THE APPLICATION	16
II. TUITION FEE EXEMPTION STUDENT APPLICATION SYSTEM.	18
1. INTERFACE	19
2. LOGIN SCREEN	20
3. TOP MENU	21
4. ENTER BASIC INFORMATION	23
(1) AGREEMENT	23
(2) APPLICATION PATTERN SELECTION SCREEN	23
(3) APPLICATION TYPE SELECTION SCREEN	24
(4) APPLICATION DETAILS INPUT SCREEN	25
(5) APPLICATION CONFIRMATION SCREEN	33
(6) COMPLETION SCREEN	35
5. ENTERING MORE INFORMATION	37
(1) APPLICATION TARGET SELECTION SCREEN	37
(2) SUBMENU SCREEN	39
ア. ENTER FAMILY SITUATION	40
イ. ENTER THE STUDENT STATUS	47
ウ. ENTER SCHOLARSHIP STATUS	50

CONTENTS 1. ELIGIBILITY

	工.	ENTER PART – TIME JOB INFORMATION	52
	才.	TO ENTER DISASTER DAMEGES	58
	カ.	ENTERING SINGLE – PARENT HOUSEHOLDS INFORMATION	60
	丰.	PERSON WITH A DISABILITY INFORMATION INPUT	63
	ク.	ENTER LIVING EXPENSES INFORMATION	65
	(3)	SUBMENU SCREEN (AFTER INPUT IS COMPLETED)	68
	(4)	CONFIRMATION SCREEN	68
6.	ТО	PRINT	71
	(1)	APPLICATION DETAILS PRINT SCREEN	71
	(2)	APPLICATION DOCUMENT SAMPLE	72
	> 7	TUITION FEE EXEMPTION APPLICATION (PRIVATELY FUNDED INTERNATIONAL STUDEN	TS)
			72
	> I	FAMILY SITUATION SURVEY (PRIVATELY FUNDED INTERNATIONAL STUDENTS)	73
	> I	INCOME STATUS REPORT (INDEPENDENT LIVELIHOOD)	74
	≽ I	INCOME STATUS REPORT (PRIVATELY FUNDED INTERNATIONAL STUDENT)	75
	> I	INTERROGATION RECORD	76
III.	LIST	OF REQUIRED DOCUMENTS TO BE SUBMITTED	77
1.	DO	CUMENTS REQUIRED FOR SUBMISSION	78
2.	DO	CUMENTS	81
	(1)	DOCUMENTS THAT CAN BE PRINTED WITHIN THE ADMISSION FEE EXEMPTION / TUITION	FEE
	EXEN	MPTION SYSTEM	81
	(2)	DOCUMENTS THAT CAN BE DOWNLOADED FROM THE NAGOYA UNIVERSITY WEBSITE	81
	(3)	DOCUMENTS SUBMITTED BY ALL APPLICANTS FOR ADMISSION FEE EXEMPTION (DEFER	RAL
	OF C	OLLECTION)	82
	(4)	DOCUMENTS SUBMITTED BY ALL APPLICANTS FOR TUITION FEE EXEMPTION	83
	(5)	DOCUMENTS SUBMITTED BY THE PERSON CONCERNED	83

I. OVERVIEW

1. ELIGIBILITY

(1) ELIGIBILITY FOR THE ADMISSION FEE EXEMPTION / DEFERRED PAYMENT AND TUITION FEE EXEMPTION APPLICATION FOR NEW STUDENTS

Undergraduate or graduate students (except for auditing students, non-degree students, etc.) who fall under any of the following are eligible.

Undergraduate Students (Including transfer students)

	Eligibility for the Admission Fee	Eligibility for Deferred Payment of the		
	Exemption Application	Admission Fee		
	Students who face extreme difficulty in paying their	Same as on the left		
1	admission fee because within one year before enrolling			
1.	in the university their educational sponsor (i.e. father)			
	has died.			
	Students who face extreme difficulty in paying their	Same as on the left		
	admission fee because within one year before enrolling			
2.	in the university students who themselves and/or their			
	educational sponsor have suffered from a natural			
	disaster such as a storm or flood.			
	Those who are the main educational sponsor or those	Same as on the left		
	who have been affected by the following catastrophic			
	disaster			
3.	The target catastrophic disasters:			
	Heavy rain in July 2018 / Hokkaido Eastern Iburi			
	Earthquake in September 2018/ Storm and heavy rain			
	in August, September 2019/ Heavy rain in July 2020			
	As of 1st April 2022 (or 1st October 2022), those who	As of 1st April 2022 (or 1st October 2022), those who		
	have two or more applicable items in the following ①	have one or more applicable items in the following		
	to ⑤ and are extremely difficult to pay the admission	① to ⑥ and are difficult to pay the admission fee		
	fee.	by the due date.		
4.				
	① The educational sponsor has been receiving	① The educational sponsor has been receiving		
	medical treatment for 6 months or more due to illness	medical treatment for 6 months or more due to		
	or accident.	illness or accident.		
	② The educational sponsor is a physically	② The educational sponsor is a physically		
	handicapped person	handicapped person		

^{*}Eligibility requirements differ for students enrolling in undergraduate and graduate schools.

③ Within one year before enrollment, the educational sponsor lost his/her job or the company he/she runs went bankrupt.
 ④ It is a livelihood protection household
 ⑤ Single-parent family
 ③ Within one year before enrollment, the educational sponsor lost his/her job or the company he/she runs went bankrupt.
 ④ It is a livelihood protection household
 ⑤ Single-parent family
 ⑥ For financial reasons, etc.

NOTE

For privately funded international students, the situation in Japan is applicable, and the situation in their home country does not qualify for application.

Graduate Students

	Eligibility for Admission Fee Exemption or Deferred Payment of the Admission Fee
1.	Students who have difficulty in paying their admission fee for financial reasons (excluding loan repayment or
	other debt), and who are moreover recognized as excellent academic achievers.
	Students who are recognized as facing extreme difficulty in paying their admission fee because within one year
	before enrolling in the university, either the person who will bear the educational expenses (e.g. father) has
2.	died, or, the person who will bear the educational expenses or the student him/herself has been the victim of a
	storm, flood, or other disaster.
	Those who are the main educational sponsor s or those who have been affected by the following catastrophic
	disaster
3.	The target catastrophic disasters:
	Heavy rain in July 2018 / Hokkaido Eastern Iburi Earthquake in September 2018/ Storm and heavy rain in
	August, September 2019/ Heavy rain in July 2020

(2) ELIGIBILITY FOR THE TUITION FEE EXEMPTION APPLICATION FOR NEW STUDENTS

Undergraduate or graduate students (except for auditing students, non-degree students etc.) who fall under any of the following are eligible.

*Eligibility requirements differ for students enrolling in undergraduate and graduate schools.

Undergraduate Students (Including transfer students)

ondorgraduate officiality (morading transfer stadents)				
	Eligibility for the Tuition Fee Exemption Application			
_	Students who face difficulty in paying their tuition fee due to economic reasons (excluding loan repayment or			
1.	other debt) and are recognized as having excellent academic achievements.			

Students who face extreme difficulty in paying their tuition fee during the time periods designated below because their educational sponsor has died, or students who themselves and/or their educational sponsor have suffered from a natural disaster such as a storm or flood.

For current students who have submitted a Simultaneous Application: April 2021 - March 2022

For current students who have submitted a Spring Semester Application: April 2021 - March 2022

For current students who have submitted a Fall Semester Application: October 2021 - September 2022

Those who are the main educational sponsors or those who have been affected by the following catastrophic disaster

The target catastrophic disasters:

Heavy rain in July 2018 / Hokkaido Eastern Iburi Earthquake in September 2018/ Storm and heavy rain in August, September 2019/ Heavy rain in July 2020

Graduate Students

	Eligibility for the Tuition Fee Exemption Application
1.	Students who face difficulty in paying their tuition fee due to economic reasons (excluding loan repayment or
	other debt) and are recognized as having excellent academic achievements.
	Students who face extreme difficulty in paying their tuition fee during the time periods designated below
	because their educational sponsor has died, or students who themselves and/or their educational sponsor have
2.	suffered from a natural disaster such as a storm or flood.
	For new students starting in April: April 2021 - March 2022
	For new students starting in October: October 2021 – September 2022
	Those who are the main educational sponsors or those who have been affected by the following catastrophic
	disaster
3.	The target catastrophic disasters:
	Heavy rain in July 2018 / Hokkaido Eastern Iburi Earthquake in September 2018/ Storm and heavy rain in
	August, September 2019/ Heavy rain in July 2020

(3) ELIGIBILITY FOR THE TUITION FEE EXEMPTION APPLICATION FOR CURRENT STUDENTS

Undergraduate or graduate students (except for auditing students, non-degree students etc.) who fall under any of the following are eligible.

Even if you are a Japanese undergraduate student enrolled after 2020, you will be eligible for the application if you meet the following exemption application qualifications 2 or 3.

	Eligibility for the Tuition Fee Exemption Application
1.	Students who face difficulty in paying their tuition fee due to economic reasons (excluding loan repayment or
1.	other debt) and are recognized as having excellent academic achievements.
	Students who face extreme difficulty in paying their tuition fee during the time periods designated below
	because their educational sponsor has died, or students who themselves and/or their educational sponsor have
	suffered from a natural disaster such as a storm or flood.
2.	For current students who have submitted a Simultaneous Application: October 2021 - March 2022
	For current students who have submitted a Spring Semester Application: October 2021 - March 2022
	For current students who have submitted a Fall Semester Application: April 2019 - September 2019
	Those who are the main educational sponsors or those who have been affected by the following catastrophic
	disaster
3.	The target catastrophic disasters:
	Heavy rain in July 2018 / Hokkaido Eastern Iburi Earthquake in September 2018/ Storm and heavy rain in
	August, September 2019/ Heavy rain in July 2020
	Circumstances similar to those indicated above and approved by the University president.
	As a general rule, those who have repeated a year and those who have exceeded the standard period of study
1	are not eligible for Tuition Fee Exemption Application, but those who have repeated a year or have exceeded
4.	the standard period of study for less than one year may be admitted for some reason. Read the explanation in
	[Form 7] and, if there are any special reasons, submit the required documents.
	* "repeating year" means staying in the same grade, and "exceeding the standard period of study" means that
	the period of enrollment including the period of leave of absence exceeds the regular period of study.

NOTE

If you meet the household standards but do not meet the academic performance standards of each faculty / graduate school, you will not be considered as excellent in academic performance and will not be eligible for exemption. Even in the case of promotion, those who have no or very few credits will not be eligible for exemption.

2. THE FLOW OF APPLICATION

(1) THE FLOW OF APPLICATION FOR THE ADMISSION FEE EXEMPTION OR DEFERRED PAYMENT

(ア) GRADUATE STUDENTS

01. TO SUBMIT THE APPLICATION

For new students starting in April>

- At the time of admission procedure, please submit ① "Nagoya University Admission Fee Exemption / Deferred Payment and Tuition Fee Exemption" ② "Income Certificate FY2021 (2020)" of household supporters (page 30).
- Follow the instructions of the graduate school you plan to enroll in for the submission procedure.
- < For new students starting in October>
 - At the time of admission procedure, please submit ① "Nagoya University Admission Fee Exemption / Deferred Payment and Tuition Fee Exemption" ② "Income Certificate FY2022 (2021)" of household supporters (page 30).
 - Follow the instructions of the graduate school you plan to enroll in for the submission procedure.

02. TO APPLY THROUGH TUITION FEE EXEMPTION APPLICATION SYTEM AFTER EROLLEMENT

- Enter the application information by referring to this procedure (page 18-) below.
- It is not necessary to apply separately because the application for Admission Fee Exemption (Deferral of Collection) and the application for Tuition Fee Exemption are combined.
- Application Period
 - For new students starting in April: Friday, 1st Tuesday, 12th April Tuesday, 19th April 2022 17:00(JST)

 [PUNCTUAL]
 - For new students starting in October: Thursday, 13 th October Monday, 24th October 2022 17:00(JST)
 [PUNCTUAL]

01.-1. Enter basic information

 After receiving the basic information input completion email, proceed to "01.-2. Enter detailed information".

01.-2. Enter detailed information

• Print out the application documents after receiving the detailed information entry completion email.

01.-3. Print the displayed submitted documents from the exemption system

- Print out the appropriate "Forms 1-①-3" documents from within the exemption system.
- If the printed content is incomplete, correct the input content.

01.-4. Print the displayed documents to be submitted from the university website and create them.

- Print out the relevant "Attachments 1-5" documents from the University website and create them.
- Location of attached sheet
 Home > Education / Campus Life > Various exemptions / scholarship support > Various exemptions / scholarship support received after admission > Admission Fee Exemption / postponement of collection > Application documents

01.-5. Prepare the other submitted documents displayed to be submitted

• Prepare other required documents.

03. Submit the required documents by the deadline

- The submission destination and deadline vary depending on the graduate school to which you belong, so check the university website.
- If you have any documents that are not in time for submission, inform the submission destination at the time of submission.

04. Submit "2022 (2021) Income Certificate" of household supporters (after June)

< For new students starting in April>

- The "Income Certificate FY2022 (2021)" can be issued in principle at the municipality where the resident cardwas issued on 1st January 2022 after 1st June 2022.
 - *— There are many certificates that do not have the required information printed on them, so be careful when requesting issuance.
 - Note that the year is different from the income and tax certificate submitted at the time of admission procedure.
- Write the applicant's name and student number on the surface of the certificate at the time of submission.
- The submission destination and deadline for submission vary depending on the graduate school to which you belong, so check the university website.

< For new students starting in October>

■ This procedure is not required as it was submitted during the admission procedure.

05. Admission Fee Exemption (deferral of collection) Receive the application result at the counter

■ When the notification date is set, it will be posted on the university website, so please check it as appropriate and come to pick it up.

- Result Notification Date
 - April Enrollment: Middlepu of July 2022
 - · October Enrollment: Earlier December 2022
- The location varies depending on the graduate school you belong to, so check the university's website.

 Home > Education / Campus Life > Various exemption systems / scholarship support > Various exemptions / scholarship support received after admission > Reiwa 4th semester Tuition Fee Exemption Application document submission destination / contact information list.

06. Check the results of the Admission Fee Exemption (deferral of collection) application on NU PORTAL

- When the result announcement date is set, it will be posted on the Nagoya University website, so check accordingly and log in to the Nagoya University Portal.
- Result Notification Date
 - Spring Semester Application: Middle of August 2022
 - Fall Semester Application: Middle of December 2022

(イ) PRIVATELY - FINANCED INTERNATIONAL STUDENT

The following procedures are for students admitted in April. Students entering in October should follow the instructions of the International Admissions Section.

- 01. Check the application eligibility in the "Admission Procedure Guidelines" posted on UCARO, and select "Apply".
 - Complete the admission procedure without paying the Admission Fee
 Note that the admission fee paid will not be refunded regardless of whether you are eligible to apply.

02. To submit Admission Fee Exemption / collection deferment application documents

- Submit the "Income Certificate FY2021 (2020)" of ② household supporter (page 30) on ① "Nagoya University Admission Fee Exemption / Collection Deferment Application".
 - ①The "Nagoya University Admission Fee Exemption / Collection Deferment Application Form" can be downloaded from the Nagoya University website.
 - Home > Education / Campus Life > Various exemptions / scholarship support > Various exemptions / scholarship support received after admission > Admission Fee Exemption / Postponement of Collection > Application documents
 - ② The "Income Certificate FY2021 (2020)" for household supporters will be issued at the municipality where the resident registration was made on 1st January 2021.
- Deadline

Friday, 25th March 2022 17:00(JST) [MUST ARRIVE]

Adress

Student Support Division, Education and International Affairs, Nagoya University

03. TO APPLY THROUGH TUITION FEE EXEMPTION APPLICATION SYTEM AFTER EROLLEMENT

- Enter the application information by referring to this guideline (page 18-) below.
- It is not necessary to apply separately because the application for Admission Fee Exemption (Deferral of Collection) and the application for Tuition Fee Exemption are combined.
- System Application Date

Friday, 1st Tuesday, 12th - Tuesday 19th April 2022

03.-1. Enter basic information into the exemption system

 After receiving the basic information input completion email, proceed to "03.-2. Enter detailed information".

03.-2. Enter details into the exemption system

• Print out the application documents after receiving the detailed information entry completion email.

03.-3. Print the displayed submitted documents from the exemption system

- Print the appropriate "Forms 1-①-3" documents from within the system.
- If the printed content is incomplete, correct the input content.

03.-4. Print and create the displayed documents to be submitted from the Nagoya University website.

- Print out and create the "Attachments 1-5" documents that apply to you from the University website.
- Location

Home > Education / Campus Life > Various exemptions / scholarship support > Various exemptions / scholarship support received after admission > Admission Fee Exemption / Postponement of Collection > Application documents

03.-5. Prepare the displayed other documents to be submitted

• Prepare other documents that you will prepare yourself.

04. Submit the required documents displayed in the exemption system by the deadline

■ Deadline

Friday, 22nd April 2022 17:00(JST) [MUST ARRIVE]

Adress

Student Support Division, Education and International Affairs, Nagoya University

Furo-cho, Chikusa-ku, Nagoya 4648601 JAPAN

If you have any documents that are not in time for submission, inform the submission destination at the time of submission.

05. Submit "2022 (2021) Income Certificate" of household supporters (after June) of house supporter

- The "Income Certificate FY2021 (2020)" can be issued in principle at the municipality where the resident card was issued on 1st January 2022 after 1st June 2022.
 - There are many certificates that do not have the required information printed on them, so be careful when requesting issuance.
 - Note that the year is different from the income and tax certificate submitted at the time of admission procedure.
 - · Write the applicant's name and student number on the surface of the certificate at the time of submission.
- Deadline

Friday, 22nd April 2022 17:00(JST) [MUST ARRIVE]

Adress

Student Support Division, Education and International Affairs, Nagoya University Furo-cho, Chikusa-ku, Nagoya 4648601 JAPAN

If you have any documents that are not in time for submission, inform the submission destination at the time of submission.

06. Admission Fee Exemption (deferral of collection) Receive the application result at the counter

- When the notification date is set, it will be posted on the university website, so please check it as appropriate and come to pick it up.
- Result Notification DateMiddle of July 2022
- The location

Student Support Division, Education and International Affairs.

07. Check the results of the Tuition Fee Exemption application on NU PORTAL site

- When the result announcement date is set, it will be posted on the Nagoya University website, so check accordingly and log in to the Nagoya University Portal.
- Result Notification Date
 - Spring Semester Application: Middle of August 2022
 - Fall Semester Application: Middle of December 2022

(ウ) JAPANESE UNDERGRADUATE STUDENTS

If you are eligible to apply for Nagoya University's own admission fee reduction or exemption regardless of whether you are eligible for the JASSO benefit scholarship

01. Check the application eligibility in the "Admission Procedure Guidelines" posted on UCARO, and select "Apply".

Complete the admission procedure without paying the admission fee
 ※Please note that the entrance fee paid will not be refunded regardless of whether you are eligible to apply.

02. Submit application documents for admission fee excemption and deferment of collection

- Submit the "Income Certificate FY2021 (2020)" of ② household supporter (page 30) on ① "Nagoya University Admission Fee Exemption / Collection Deferment Application".
 - ①The "Nagoya University Admission Fee Exemption / Collection Deferment Application Form" can be downloaded from the Nagoya University website.
 - Home > Education / Campus Life > Various exemptions / scholarship support > Various exemptions / scholarship support received after admission > Admission Fee Exemption / Postponement of Collection > Application documents
 - ② The "Income Certificate 2021" for household supporters will be issued at the municipality where the resident registration was made on 1st January 2021.
- Deadline

Friday, 25th March 2022 17:00(JST) [MUST ARRIVE]

Adress

Student Support Division, Education and International Affairs, Nagoya University Furo-cho, Chikusa-ku, Nagoya 4648601 JAPAN

■ If you have any documents that are not in time for submission, inform the submission destination at the time of submission.

Submit the required documents contacted by the Student Support Division

- Based on the Admission Fee Exemption / Collection DefermentAapplication submitted in 02., the Student Support Division will scrutinize the required documents for each applicant. After the scrutiny, the Student Support Division will notify the applicant by e-mail of the required documents to be submitted, so please submit them by the deadline.
- The submission method, destination, and deadline will be described in the email. If you have any documents that are not in time for submission, inform the submission destination at the time of submission.

04. Receive the results at the Student Support Division

- When the notification date is set, it will be posted on the university website, so please check it as appropriate and come to pick it up.
- Result Notification Date

 Middle of July 2022
- The location

Student Support Division, Education and International Affairs.

(2) THE FLOW OF APPLICATION FOR TUITION FEE EXEMPTION

01. APPLY THROUGH TUITION FEE EXEMPTION APPLICATION SYTEM

- Those who enroll (new course) from April (October) should apply with the new student number after April (October).
- Those who applied with the student number of the previous course are invalid.
- Note that the application period varies depending on the year of enrollment.

 It is not necessary to apply separately because the application for Admission Fee Exemption (Deferral of Collection) and the application for Tuition Fee Exemption are combined.
- Application Period

<Spring Semester>

- For new students starting in April: Friday, 1st Tuesday, 12th April Tuesday, 19th April 2022 17:00(JST)

 [PUNCTUAL]
- After the second year: Monday, 7th February Tuesday, 15th March 2022 17:00(JST) [PUNCTUAL]

<Fall Semester>

- For new students starting in October: Thursday, 13 th October- Monday, 24th October 2022 17:00(JST)
 [PUNCTUAL]
- Second semester of 1st year or above: Monday, 29th August Tuesday, 20th September 2022 17:00(JST)
 [PUNCTUAL]
- Enter the application information by referring to this procedure (page 18-) below.

01.-1. Enter basic information

 After receiving the basic information input completion email, proceed to "01.-2. Enter detailed information".

01.-2. Enter detailed information

• Print out the application documents after receiving the detailed information entry completion email.

01.-3. Print the displayed submitted documents

- Print out the appropriate "Forms 1-①-3" documents from within the exemption system.
- If the printed content is incomplete, correct the input content.

01.-4. Print the displayed documents to be submitted from the university website and create them.

- Print out the relevant "Attachments 1-5" documents from the University website and create them.
- · Location of attached sheet
 - Home > Education / Campus Life > Various exemptions / scholarship support > Various exemptions / scholarship support > Tuition Fee Exemption > Japanese undergraduate students / Privately funded foreign students / Japanese graduate students > Application documents

01.-5. Prepare the other submitted documents

• Prepare other required documents

02. Submit the required documents by the deadline

- If you are changing your application for the fall semester, submit only Form 1-① and documents related to the change.
 - Ex. Moved from a dormitory to a private apartment.
 - →" Correction of the address on sheet1-①""Correction of housing cost in sheet3"" Submit new resident card and rental agreement"
- The submission destination and deadline vary depending on the graduate school to which you belong, so check the university website.
- If you have any documents that are not in time for submission, inform the submission destination at the time of submission.

03. To submit "Income Certificate 2022" of household supporters (after June)

<Spring Semester>

- The "Income Certificate FY2022 (2021)" can be issued after 1st June 2022 in principle at the municipality—where the resident eard was issued on 1st January 2022.
 - There are many certificates that do not have the required information printed on them, so be careful when requesting issuance.
 - Write the applicant's name and student number on the surface of the certificate at the time of submission.
- Note that the year is different from the income and tax certificate submitted at the time of admission—procedure.
- The submission destination and deadline for submission vary depending on the graduate school to which you belong, so check the university website.

<Fall Semester>

- This procedure is not required as it was submitted during the admission procedure.
 - * Students who will enroll in October 2022 and who have submitted the application at the time of the admission procedure do not need to resubmit it.

$\sf 04. \quad Check$ the results of the Tuition Fee Exemption application on NU PORTAL

- When the result announcement date is set, it will be posted on the Nagoya University website, so check accordingly and log in to the Nagoya University Portal.
- Result Notification Date
 - Spring Semester Application: Middle of August 2022
 - Fall Semester Application: Middle of December 2022

3. NOTES

★ ADMISSION FEE EXEMPTION / DEFERRED PAYMENT

Selection for Admission Fee Exemption/eferred payment will be made based on your application, financial and academic criteria and approval will be given to those selected within the limits of our budget.

"Deferred Payment" means that the deadline for payment will be pushed back. However, you will still be required to pay the full amount of the admission fee.

★ TUITION FEE EXEMPTION

Selection for Tuition Fee Exemption will be made based on your application, financial and academic criteria and approval will be given to those selected within the limits of our budget.

Those who would like to apply for both the spring and fall semesters, please submit the Simultaneous Application once a year (in the spring semester application period). (Application must be made by the applicant themselves.)

Students who will not be enrolled in the fall semester for reasons such as taking a leave of absence can submit a Spring Semester Application.

If you have submitted the Simultaneous Application and any changes in the information on the application (family status, educational, financial and other situations) occur between the time of spring semester (1st April) and fall semester (1st October) applications, you must submit a Fall Semester Change Application during the fall semester application period. Although the Simultaneous Application is available once a year, the selection is made twice a year (in the spring and fall semesters). Therefore, in some cases, the application results may differ for spring and fall semesters.

If you take a leave of absence or withdraw from the University before the application results are known, you will forfeit your application and must pay the tuition fee.

★ ADMISSION FEE EXEMPTION / DEFERRED PAYMENT AND TUITION FEE EXEMPTION

During the review process, there may be instances in which documents are found to be insufficient, require further clarification, etc. and, as a result, you may be asked to submit additional documents or provide confirmation/certifications even after the period for submitting application documents has passed. So please reply promptly to any communication from the university staff. We will not be held responsible for any disadvantages applicants suffer due to failing to appropriately communicate with our staff. We will also not accept applications after the application period has passed.

Please note that if you do not submit missing or additionally requested documents by the designated date, your application will be considered incomplete and therefore excluded.

If forgery or any false statements are found in the submitted documents after the Admission Fee Exemption is approved, then this approval will be revoked and the applicant will be required to pay the admission fee.

Documents will not be returned after submission.

Those applying for the Admission Fee Exemption/Deferred Payment will be exempt from paying the fee until after the application results are announced.

Note that fees once paid is non-refundable even if your application for the Admission Fee Exemption is approved. So please be careful not to pay admission fee until after the application results are announced.

4. RESULT ANNOUNCEMENT

(1) RESULTS OF ADMISSION FEE EXEMPTION (DEFERRAL OF COLLECTION) APPLICATION

★ TIME

April Enrollment: Middle of July 2022 October Enrollment: Earlier December 2022

★ RESULT NORTIFICATION

Applicants must check for their application results on the bulletin board of their school/graduate school or the university webpage. Also, you must come to the counter of your school/graduate school to receive your official notification of the results.

Undergraduate Studentst: Student Support Division, Education and International Affairs

Graduate Students: The staff of your affiliated department.

We will not mail decision notifications to applicants.

Not all applications for Admission Fee Exemption will be approved.

★ DUE DATE FOR PAYMENT

If you are not granted a full exemption, be sure to pay the admission fee by the following due dates.

In the case of no exemption: within 20 days including the day of announcement

In the case of deferred payment: by the end of September for spring enrollment and by the end of February for fall enrollment.

(2) RESULT OF TUITION FEE EXEMPTION APPLICATION

★ TIME

Spring Semester Application: Middle of August 2022 Fall Semester Application: Middle of December 2022

★ RESULT NORTIFICATION

Applicants must check for their application results on the bulletin board of their school/graduate school or the Nagoya University Portal page.

For information on accessing the Nagoya University Portal, please refer to the university website.

We will not mail decision notifications to applicants.

Not all applications for Tuition Fee Exemption will be approved. Please note that in some cases, the results of the application may differ for spring and fall semesters.

★ DUE DATE FOR PAYMENT

If you are not granted an exemption or are granted a half exemption, be sure to pay the tuition fee by the designated due date.

5. HANDLING OF PERSONAL INFORMATION

Personal information acquired at the time of application will be used for reviewing applications and related work, and will not be provided to outside parties without the consent of the applicant.

6. MAXIMUM INCOME ESTIMATED FOR THE APPLICATION

In order to be approved for Admission Fee Exemption / Deferred Payment or Tuition Fee Exemption, applicants must at least meet both financial and academic criteria. Among students who meet the financial appraisal criteria for exemption, we will offer full exemption, half exemption, and deferred payment within the scope of our budget and with priority given to those facing a high degree of financial difficulty. Students with lesser financial difficulty may not be approved for any assistance.

Undergraduate

	Income from Salary/Wages		Other Income		
	Commuting from home	Commuting from other than home Commuting		Commuting from other than home	
Two-person household	p-person household JPY 5.08 M		JPY 2.94 M	JPY 3.38 M	
Three-person household	JPY 5.65 M	JPY 5.65 M JPY 6.28 M		JPY 3.78 M	
Four-person household	JPY 6.45 M	JPY 6.92 M	JPY 3.90 M	JPY 4.34 M	

Masters

	Income from Salary/Wages		Other Income		
	Commuting from home	Commuting from other than home	Commuting from home	Commuting from other than home	
One-person household	person household JPY 3.88 M -		JPY 2.10 M	-	
Two-person household	JPY 5.42 M	JPY 6.05 M	JPY 3.18 M	JPY 3.62 M	
Three-person household	JPY 6.05 M	JPY 6.44 M	JPY 3.62 M	JPY 4.06 M	
Four-person household	JPY 6.78 M	JPY 7.22 M	JPY 4.20 M	JPY 4.64 M	

Doctor

	Income from Salary/Wages		Other Income		
	Commuting from home	Commuting from other than home	Commuting from home	Commuting from other than home	
One-person household	rson household JPY 4.91 M -		JPY 2.82 M -		
Two-person household	ehold JPY 6.90 M JPY 7.43 M		JPY 4.32 M	JPY 4.76 M	
Three-person household	JPY 7.53 M	JPY 7.97 M	JPY 4.95 M	JPY 5.39 M	
Four-person household	JPY 8.21 M	JPY 8.65 M	JPY 5.63 M	JPY 6.07 M	

① These tables presume that a 1-person household consists only of the applicant, a 2-person household consists of the applicant and their spouse, a 3-person household consists of the applicant and their parents, and a 4-person household is the applicant, parents, and a sibling who is a public high school student living at home.

- 2 Amounts may change depending on the makeup of your household, any special deductions, or for other reasons. It is possible to meet the criteria for the Admission Fee Exemption even if your household income is higher than the listed amounts.
- Here is a simplified version of the formula used in our financial appraisal:
 A (Financial Appraisal) = B (Income) C (Special Deductions) D (Basic Deduction)
 - A. Financial Appraisal: If it is a negative amount, you meet the financial criteria.
 - B. Income: Total Household Income
 - · Salary/Wages: Payment amount on withholding certificate, etc.
 - · Other Income: Income amount on Income Tax Returns
 - · Others: Scholarships, miscellaneous income, incidental income, etc.
 - C. Special Deductions: Certain amounts will be deducted under special circumstances, such as for single parent households, households with students dependents, etc.
 - D. Basic deduction: Certain amounts will be deducted according to the level of the student (i.e., undergraduate, masters, or doctor) and the number of household members.

II. TUITION FEE EXEMPTION STUDENT APPLICATION SYSTEM.

In principle, this system only guarantees operation in the campus environment.

If you cannot use the on-campus system during the application period due to unavoidable circumstances, please contact the Student Support Division for undergraduate students and the graduate school to which you belong for graduate students.

Please note that it does not apply to unavoidable circumstances such as being unable to use it due to returning to your home country or home.

Note that the place and date for submission will vary depending on your school/graduate school and your year. Be sure to check the university website for details.

[Contact]

Home > Education / Campus Life > Various Exemption Systems / Scholarship Support > Various Exemptions / Scholarship Support Received After Admission > Reiwa 4th semester Tuition Fee Exemption Application Document Submission / Contact List

1. INTERFACE

1. TEXT BOX



You can enter text. In the case of the above figure, enter the English name.

2. DATE TEXT BOX

Only the date can be entered.

Enter an 8-digit number (6 digits for the year and month), or select from the [Calendar] button on the far right.

(i.e.) For number input

Date to enter	Input method	Display content
1 st April 2022	⇒ 20220401	⇒ 2022/04/01
April 2022	⇒ 202204	⇒ 2022/04



NOTE


× 2022 April

 $\Rightarrow 20224$

 \Rightarrow 2202/24

??

3. LIST BOX



Click ∇ on the right to display the contents of the control. Select the displayed item.

4. CHECK BOX



You can choose everything, including the features you want to use and the options that apply.

5. OPTIONAL



Only one can be selected. Also, all selections cannot be removed.

2. LOGIN SCREEN

This is the login screen.



After entering the ID and password, select the language and click the [LOG IN].

(example)

ID: Nagoya University ID

Password: Nagoya University ID password

NOTE

Only if you do not know your password, you can contact the login page adress.

For other exemption systems, contact the submission destination.

★ LANGUAGE SELECTION

Select the language to display on your system.

If you select English, the language in your system will be displayed in English.



NOTE

Regardless of which language you enter, the language notation of the format printed from this system will differ depending on the "application pattern (status)" (page 24).

General / independent livelihood ⇒ Japanese only

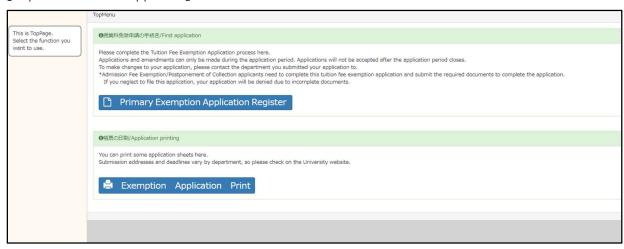
Privately funded international students ⇒ Japanese and English

3. TOP MENU

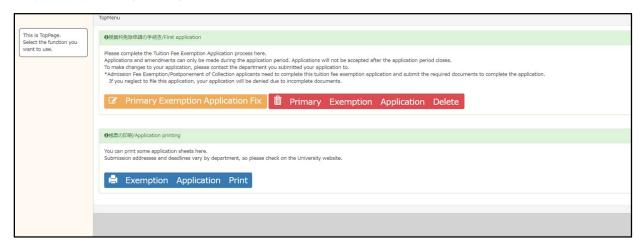
This is the top menu screen.

Select the function to use.

[Top menu for new applicant]



[Top menu after registering basic information]



★ TOP MENU LIST

Primary Exemption Application Register

Select at the beginning of the exemption application procedure.

Input consists of two stages, basic information and detailed information. Please enter all.

Primary Exemption Application Fix

Select to modify the exemption application.

You can make corrections as many times as you like within the application period, but the correction screen starts from the "agreement screen" each time, so proceed to the item you want to correct.

If you are requested to revise the form after the application period, please print the relevant form from the application details print and correct the necessary parts.

Primary Exemption Application Delete

Select to cancel the exemption application.

You can cancel as many times as you like within the application period and before submitting the application documents. (i.e.)

Team	Situation	To do
Dywing combination maniad	⇒Before submitting	⇒"Cancel" enabled
During application period	application documents	→ Cancer enabled
Dywing combination manied	⇒After submitting	⇒Contact the submission destination
During application period	application documents	without using "Cancel"
A francountination mania d	$\Rightarrow \Rightarrow \Rightarrow \Rightarrow \Rightarrow \Rightarrow \Rightarrow$	⇒Contact the submission destination
After application period	\rightarrow \rightarrow \rightarrow \rightarrow \rightarrow \rightarrow	without using "Cancel"

Exemption Application Print

Select to print the application documents.

You can print even after the application period until the day before the result notification.

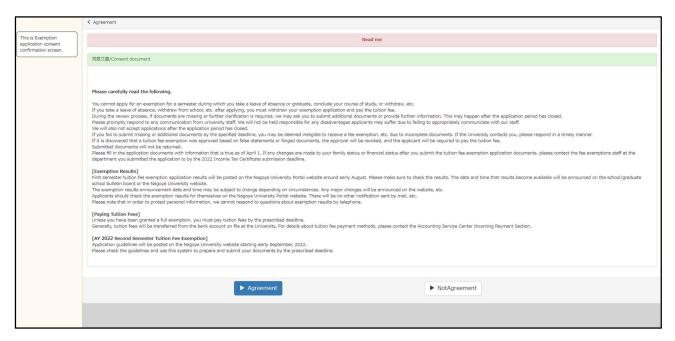
(Please note that you cannot print after the result notification date.)

4. ENTER BASIC INFORMATION

(1) AGREEMENT

This is the screen to confirm the consent of the exemption application.

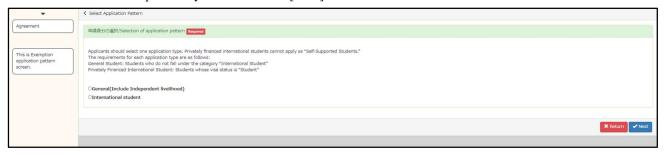
Read the consent document carefully, agree, and click the [Agree].



(2) APPLICATION PATTERN SELECTION SCREEN

This is the application pattern (status) selection screen.

Select the item that corresponds to you and click the [Next].



NOTE

As a general rule, undergraduate students cannot apply for the status of "independent livelihood".

Details of the independent livelihood certification can be confirmed at the time of "Selection of application target", so if it is not applicable, please start over from the basic information input.

II . TUITION FEE EXEMPTION STUDENT APPLICATION SYSTEM. 4. ENTER BASIC INFORMATION

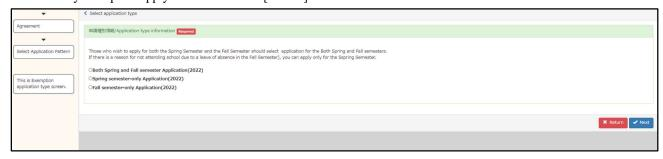
If your status of residence is other than "College Student" at the time of application, please select "Privately funded international student" if you plan to change to "College Student" and inform the submission destination when you submit the documents.

However, if you do not submit the documents certifying your status of residence "College Student" by the designated date of the university, you will be "not permitted" due to incomplete documents.

(3) APPLICATION TYPE SELECTION SCREEN

This is the application typeselection screen.

Select the item you hope to apply for and click the [NEXT].



Application type	Details	
	Apply for both Spring and Fall semesters	
	It is selected by the person who will be enrolled in the school for one	
Simultaneous Application	year.	
(Selectable only for Spring Semester Apply)	Those who have the shortest period of study at the end of September	
	and who plan to continue enrolling in the same course (repeated	
	years, etc.) in Fall Semester cannot be selected.	
	Apply only for Spring Semester	
C	Those who apply only Spring Semester can be selected.	
Spring Semester Application	Those who are scheduled to graduate (complete) at the end of	
(Selectable only for Spring Semester Apply)	September of the same year, or who are not enrolled due to a leave of	
	absence in Fall Semester, etc. cannot be selected.	
	Apply only for Fall Semester	
Fall Semester Application	Those who apply only Fall Semester can be selected.	
(Selectable only for Fall Semester Apply)	Those who applied for "Simultaneous Application for Spring and Fall	
	Semesters" in Spring Semester will not be displayed.	
	Apply for Fall Semester (change)	
Fall Semester (change) Application	After the simultaneous application for Spring and Fall Semesters, the	
(Selectable only for Fall Semester Apply)	person who has changed the household situation etc. at the time of	
	the Fall Semester Application (1st October) selects.	

NOTE

If you also apply for the same livelihood who attends the university, please make sure that there is no difference with that person before submitting.

In particular, please note that if one is applying for the both Sping and Fall Semesters at the same time and the other is applying for only Fall Semester or applying for the Fall (change) Semester, differences are likely to occur.

(example)

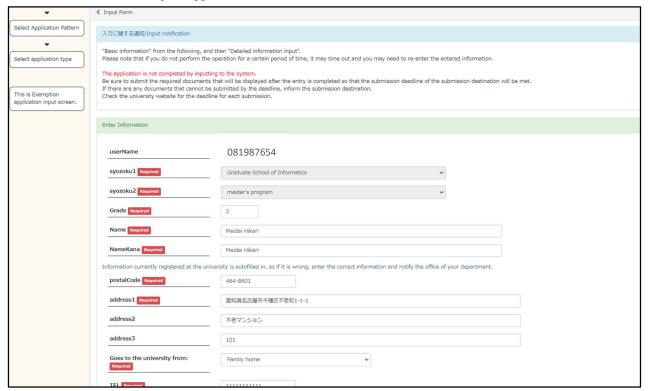
The applicant has already applied for the both Spring and Fall Semesters at the time of application for the Spring Semester.

No application for spouse due to leave of absence in the Spring Semester.

Apply when returning to school in the second semester.

(4) APPLICATION DETAILS INPUT SCREEN

This is the screen for entering the application details.



★ VIEW ITEM LIST

	項目	一般学生 (独立生計者含む)	私費外国人 留学生	備考
1.	User Name	0	0	初期表示あり
2.	syozoku1	0	0	初期表示あり
3.	Syozoku2	0	0	初期表示あり
4.	Grade	0	0	初期表示あり
5.	Name	0	0	初期表示あり
6.	Name Kana	0	0	初期表示あり
7.	Postal Code	0	0	初期表示あり
8.	Address1	0	0	初期表示あり
9.	Address2	0	0	初期表示あり
10.	Address3	0	0	初期表示あり
11.	Goes to the university from:	0	0	
12.	TEL	0	0	初期表示あり
13.	TEL (Mobile Phone)	0	0	初期表示あり
14.	E-mail	0	0	初期表示あり
15.	E-mail(confirm)	0	0	
16.	Admission Type ID	0	0	
17.	AdmissionDate	0	0	
18.	SuspensionTerm			
19.	Suspension Reason			
20.	Study Abroad Term			
21.	Study Abroad Reason			
22.	Household1 PostalCode	0	0	
23.	Household1 Address1	0	0	
24.	Household1 Address2	0	0	
25.	Household1 Address3	0	0	
26.	Household1 Tel No	0	0	
27.	Household1 Mobile No	0	0	
28.	Household2 Postal Code	0	0	
29.	Household2 Address1	0	0	
30.	Household2 Address2	0	0	
31.	Household2 Addres3	0	0	
32.	Household2 Tel No	0	0	
33.	Household2 Mobile No	0	0	
34.	Application Reason	0	0	
35.	Extreme Eevere Disaster	0	0	

NOTE

You cannot edit the information in item 2. 3.

★ INPUT NOTIFICATION

Please read the input notification carefully and start further input.

次力に関する通知/Input notification

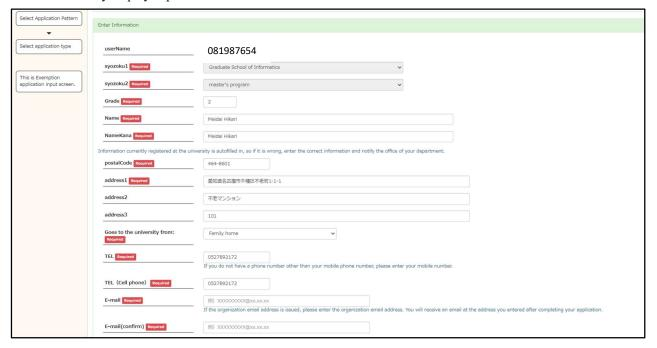
"Basic information" from the following, and then "Detailed information input".
Please note that if you do not perform the operation for a certain period of time, it may time out and you may need to re-enter the entered information.

The application is not completed by inputting to the system.
Be sure to submit the required documents that will be displayed after the entry is completed so that the submission deadline of the submission destination will be met. If there are any documents that cannot be submitted by the deadline, inform the submission destination.

Check the university website for the deadline for each submission.

★ ENTER PERSONAL INFORMATION

Check the initially displayed personal information and enter a blank.



NOTE

Some of the personal information fields initially display the information registered in the academic affairs system.

Please correct any changes at the time of application. Also, please report the change to the office work of your department.

FAQs		
No.	Question	Answer
1.	Currently, I am leaving my home and living in a	Please change your address to the address of the rental
	rental apartment, but the address displayed in my	apartment where you currently live.
	address was my parents' address. Can I leave it as	
	it is?	
2.	I don't know the postal code.	You can find the postal code on the JAPAN POST
		Co.,Ltd. Website.
3.	At the time of application (March), I live in a	Please enter the address of the "dormitory" where you
	rental apartment, but I am planning to move into	plan to live from 1st April 2022. After moving into the
	the "dormitory" from 1^{st} April 2022. Should I enter	dormitory, please issue and submit a resident card that
	the address as a rental apartment or a dormitory?	has been moved from the rental apartment to the
		dormitory.
4.	Can I use any email address?	Please use "THERS account" as the email address. If
		you have not obtained it, please obtain it immediately.
5.	What is the "Tokai National Higher Education	From Friday, July 16, 2021, Microsoft 365 was
	Organization Email Address"?	introduced as the Tokai National Higher Education
		Organization. The Organization account "THERS
		account) has been distributed to students and faculty
		members, and we have started using it.
		For information on the Organization Account, please
		contact the inquiries posted on the website.
		https://icts.nagoya-u.ac.jp/ja/services/thersac/index.html
6.	At the time of application (March), it is the 1st	Please enter the year you will be promoted from 1st
	year, but from 1st April, it will be promoted to the	April .
	2nd year.	
	Which year should I enter?	
7.	I am a student enrolled in April. At the time of	The master program is only up to the 2 nd year. In that
	application (March), I am in the second year of the	case, you will have to repeat the 2 nd year, so enter "2 nd
	master program, but I will be enrolled in the same	year".
	course (master program) after 1st April.	
	Is it okay to use the "3rd year" as the year?	
8.	I am a new student in October. At the time of	Enter your year of enrollment after 1st April, that is, "1st
	application (March), it is the first year, but after 1st	year".
	April, it is also the 1st year. Is it okay to use "1st	
	year" as the year?	

★ ENTER THE CATEGORY AND DATE OF ADMISSION

Select admission / transfer.

Also, enter the year and month of enrollment, or select from the [Calendar] on the right.



NOTE

Admission to Nagoya University is "April" or "October". Do not enter any other month.

★ INPUT OF LEAVE / STUDY ABROAD INFORMATION, ETC. (APPLICABLE ONLY)

Enter information about leave of absence and study abroad. Also, enter each date and period, or select from the [Calendar] on the right.



★ ENTERING HOUSEHOLD SUPPORTER INFORMATION

Enter the address of the household supporter.

Household1_PostalCode	464-8601	
Household1_Address1	愛知県名古屋市千種区不老町1-1-1	
Household1_Address2	不老マンション	
Household1_Address3	101	
Household1_TelNo	0527892172	
Household1_MobileNo	09087654321	
Household2_PostalCode	464-8601	
Household2_Address1	愛知眞名古屋市千種区不老町1-1-1	
Household2_Address2	不老マンション	
Household2_Address3	101	
Household2_TelNo	0527892172	
Household2_MobileNo	09087654321	

©What is a household supporter? ······A person who supports the household budget on behalf of the father and mother or the father or mother.

General · · · Father and mother, or those who support the household budget on behalf of the father and mother

Independent livelihood · · · Applicant and spouse

(i.e.) ①Applicant ②Spouse

Privately funded international students · · · Applicant and spouse

- (i.e.) ①Applicant ②Spouse
- (i.e.) ①Father ②Mother ← When parents live in Japan

NOTE

For privately funded international students, if the applicant's parents are resident in Japan, please make them a household supporter. You do not need to enter anything for parents who live in your home country.

FAQs	S	
No.	Question	Anwer
1.	My father is assigned to work alone and	Please enter the address where your father actually resides.
	lives alone, but he has not renewed his	Please enter the reason why the address you entered and the
	resident registration.	address on your resident card are different in the reason for
	Should I enter the actual address or the	application, or fill out and submit the [Form 4]
	address on the Residence Reccord?	STATEMENT.
2.	I live with my mother.	Please submit your father's resident's card and your mother's
	My father has been assigned to work alone,	resident's card respectively.
	and the resident registration has also been	If the addresses and resident registrations of household
	transferred to the new location.	supporters (father and mother, person and spouse) are different,
	Do I need a resident card for each?	each Resident Record is required.
3.	Since it is a detached house, there is no	It can be left blank.
	building name or room number. Is it okay	
	to leave blank?	
4.	Household supporters do not have a phone	If you do not have the home phone number of the household
	at home. Can I leave it blank?	supporter, enter the mobile phone number of the household
		supporter.
5.	My household is made up of only my	This applies regardless of whether the mother has income or
	father's income, and my mother is a full-	not.
	time housewife and has no income to	
	support her household. Is she a household	
	supporter?	
6.	I am a privately funded international	In this case, the household supporter is the parent.
	student and my status of residence is	In principle, the household supporters of privately funded
	"College Student". My parents live in	international students are the applicant and his / her spouse, but
	Tokyo. Are the household supporters	if the parents live in Japan, the parents will be the household
	myself or my parents?	supporters.
7.	I am bereavement of my father. My mother	Your mother and brother. Your brother is considered to be the
	is currently being treated for illness and is	one who supports the household budget on behalf of your
	unemployed. I live with my brother's	father.
	income and my mother's survivor's	
	pension, but who will be the household	
	supporter?	

★ ENTER THE REASON FOR APPLICATION

Enter the reason for applying.

Please enter the specific reason why you applied for Tuition Fee Exemption.

. II. TUITION FEE EXEMPTION STUDENT APPLICATION SYSTEM. 4. ENTER BASIC INFORMATION



(Bad e.g.)

"Because it is financially difficult" "Because it is a mother-child (parent-child) household" etc.

The reason for application is short. Those who apply for Tuition Fee Exemption are in need because it is difficult to pay the tuition fee. Currently, one in four people is said to be a single parent household.

Please enter why you are facing financial difficulties, why you would like to apply for Tuition Fee Exemption in the single parent household, based on the situation of the applicant himself and the situation of the household supporter.

NOTE

If the household supporter is unemployed, please describe in detail the date of unemployment, the reason for not reemployment, and the source of the current living expenses.

(i.e.)

Due to the global outbreak of COVID-19 infection, my father's place of employment went bankrupt, and in September 2021, he became unemployed. He is looking for a new job, but hasn't decided yet. My mother is unemployed because she is busy caring for her mother and does not have time to earn part-time income. Now my mother manages to live with my father's unemployment insurance benefits and the help of my grandfather. At present, we cannot afford to pay my tuition fees. As I have many experimental lessons and cannot take time for a part-time job. Therefore, I have come to apply for the Tuition Fee Exemption. The details of the assistance from my grandfather are described in **[**Form 4**]** STATEMENT.

★ ENTER WHETHER OR NOT THERE WAS A SEVERE DISASTER

If the applicant or the applicant's household supporter's home is damaged by more than half the damage due to the catastrophic disaster of the target, select Yes.

After that, please be sure to select "Yes" to the question "Have you been damaged by storms and floods within 6 months (1 year for new students)" when entering the detailed information "Selecting the application target".



The target catastrophic disasters are as follows

Heavy rain in July 2018 / Hokkaido Eastern Iburi Earthquake in September 2018 / Storm and heavy rain in August, September 2019 / Heavy rain in July 2020

NOTE

If the applicant's household is damaged by fire, storm, flood, theft, etc. within 6 months (1 year for new students) other than the above-mentioned catastrophic disaster, select "Yes" when selecting the application target.

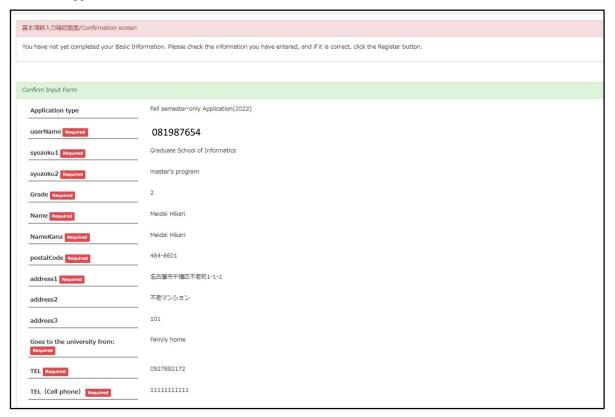
★ PRESSING THE REGISTER

Click [Register] at the bottom right of the screen after completing the input.



(5) APPLICATION CONFIRMATION SCREEN

This is the application confirmation screen.



Check for input omissions.

This content will be printed on "Form 1-① Application for Tuition Fee Exemption".

A data entry completion email will be sent to the email address you entered, so be sure to check your email address in particular.

★ PRESSING THE REGISTER

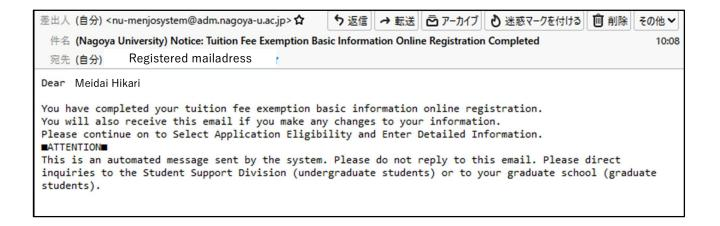
If there are no problems with all the application details, click [Register] at the bottom right of the screen. To correct the input, click [Back].

After registration, an email will be sent automatically to the email address you entered, so please check if it has arrived. If you do not receive it, the email address you entered may be incorrect, so please check and correct it, and then register again.



★ ONLINE REGISTRATION COMPLETED EMAIL

Check if you received the following email to your registered email address.

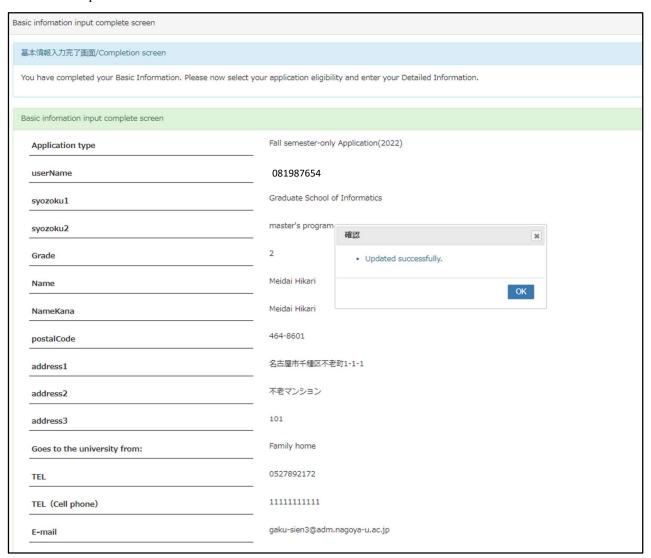


NOTE

This email will be sent each time you make corrections to your application.

(6) COMPLETION SCREEN

This is the completion screen.



★ PRESSING THE REGISTER

After registration, click [OK] in the displayed dialog box, and then click [Finish] at the bottom right of the screen.

Proceed to the detailed information input screen.

If you need to send the email again, click 【Send Email】.



★ SEND EMAIL

If you click Send Email, the following message will be displayed.

You cannot click Finish unless you click OK in the confirmation dialog box.

© Confirmation dialog box for the first time you apply




© Confirmation dialog box when modifying application information



5. ENTERING MORE INFORMATION

(1) APPLICATION TARGET SELECTION SCREEN

It is a screen to enter the application target. Answer all questions.



NOTE

This sample screen is displayed when "General student (including independent livelihood)" is selected in the application pattern (status). Please note that the questions will be different for those who have selected "Privately funded international students".

★ INPUT ITEMS

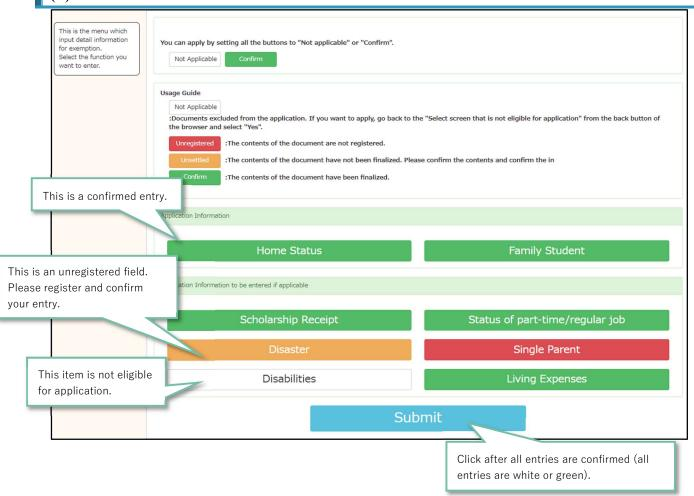
The required application will vary depending on the answer to the question.

If you are not sure if you are the target, please check the detailed explanation page.

General · Self-Supported Student		
Question	Input items	Pages
Required item	「Home Status」	P. 40
	「Family Student」	P. 47
If you selected "Yes" for Q-1	[Living expenses]	P. 65
If you selected "Yes" for Q-3	ΓStatus of part-	P. 52
	time/regular job]	
If you selected "Yes" for Q-4	「Scholarship Receipt」	P. 50
If you selected "Yes" for Q-15	「Single Parent」	P. 60
If you selected "Yes" for Q-16	「Diaster」	P. 58
If you selected "Yes" for Q-17	「Disabilities」	P. 63

Privately-Financed International Studer	nt	
Question	Input items	Pages
Required item	「Home Status」	P. 40
	「Family Student」	P. 47
If you selected "Yes" for Q-9	「Single Parent」	P. 60
If you selected "Yes" for Q-10	「Diaster」	P. 58
If you selected "Yes" for Q-11	「Disabilities」	P. 63
If you selected "Yes" for Q-12	[Living expenses]	P. 65
	「Status of part- time/regular job」	P. 52
If you selected "Yes" for Q-14	「Scholarship Receipt」	P. 50

(2) SUBMENU SCREEN



★ SUBMENU LIST

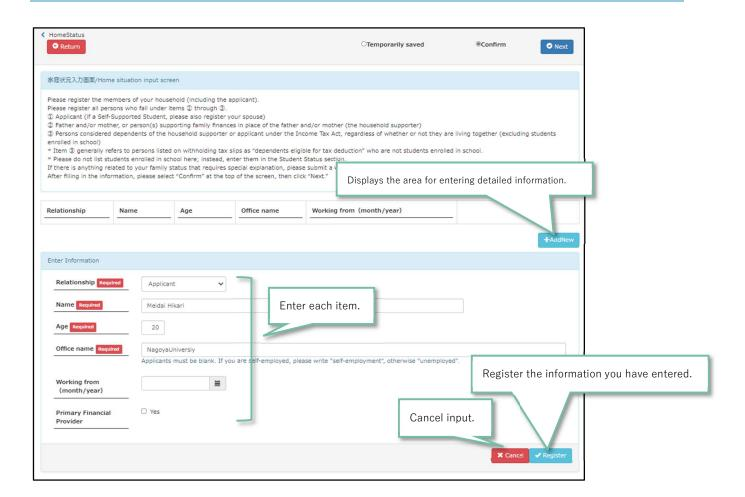
If the menu to be entered in each submenu is "Not applicable" or the menu that does not require input is "Unregistered", please reselect the application target.

	Sub menu	Pages
1.	Home Status	P. 41
2.	Family Student	P. 48
3.	Scholarship Receipt	P. 51
4.	Status of part-time/regular job	P. 53
5.	Diaster	P. 59
6.	Single Parent	P. 61
7.	Disabilities	P. 64
8.	Living expenses	P. 66

ア. ENTER HOME STATUS

Enter the household members who are dependent on household supporters and household supporters (excluding those who are enrolled in school).

★ FOR NEW REGISTRATION



FAQs	3	
No.	Question	Answer
1.	The applicant is a student and has a part-	It can be left blank.
	time job. Should I enter a part-time job as	(Even if the applicant's work place is entered, it will not be
	the work place?	reflected at the time of printing)
2.	My father has multiple offices.	Enter for each workplace.
		(i.e.)
		Father, MEIDAI Sou, 53 years old, Shirataka Electrician Co., Ltd.,
		April 1991
		Father, MEIDAI Sou, 53 years old, Social Welfare Corporation
		Asama no Sato, October 2020

3.	My mother is a full-time housewife and	Enter the work name as unemployed *.
	does not work, so I cannot enter her work	Leave the date of employment blank.
	place.	(i.e.)
		Mother, MEIDAI Nozomi, 50 years old, unemployed
4.	My grandmother is receiving a pension	Enter the work name as unemployed *.
	and cannot enter her work name because	Leave the date of employment blank.
	she does not have a job.	(i.e.)
		Grandmother, Nagoya University, 78 years old, unemployed
5.	My brother has retired due to illness and	Enter the work name as unemployed *.
	is undergoing medical treatment. I cannot	Leave the date of employment blank.
	enter the work name.	(i.e.)
		Brother, MEIDAI Kodama, 26 years old, unemployed
6.	I am a student who failed entrance exams	Enter the work name as unemployed *.
	failed to get into university and spend a	Leave the date of employment blank.
	year at prepratory school now. I can not	(i.e.)
	entrer work place because I don't have a	Sister, MEIDAI Mizuho, 18 years old, unemployed
	part-time job.	
7.	There is no relationship such as "child",	Select "Others" *
	"uncle / uncle", "aunt / aunt", etc. Which	If there are many other people, enter the relationship in
	one should I choose?	parentheses after the name.
8.	My daughter is 4 years old and attends	Enter the work name as unemployed *.
	kindergarten, so I can't enter her work	Leave the date of employment blank.
	name.	(i.e.)
		Others, MEIDAI Sakura, 4 years old, unemployed
9.	My father and mother are divorced and I	Enter the mother's husband * as "father".
	have the same livelihood as my mother.	(example)
	My mother has remarried, but I haven't	Father, TANIGAWA Takeru, 57 years old, Hayabusa City Hall,
	adopted her husband.	April 1987
	Who should I write in the father's	If you receive financial support from your biological father, use
	column?	[Form 4] STATEMENT.
*	If you would like to enter details, please	(i.e.) Enter details of unemployed
	enter them in parentheses in the name or	Mother, MEIDAI Nozomi, 50 years old, Unemployed (housewife)
	office field.	Grandmother, MEIDAI Toki, 78 years old, Unemployed
		(pensioner)
		Brother, MEIDAI Kodama, 26 years old, Unemployed (under
		medical treatment)
		Sister, MEIDAI Mizuho, 18 years old, Unemployed (preparatory
		school student)

Others, Nagoya University, 4 years old, Unemployed (kindergarten student)
(i.e.) Enter the details of the relationship Father, TANIGAWA Takeru (mother's husband), 57 years old, Falcon City Hall, April 1987 Others, MEIDAI Sakura (child), 4 years old, Unemployed (kindergarten student)

NOTES

All "relationships" are from the perspective of the applicant.

(i.e.)

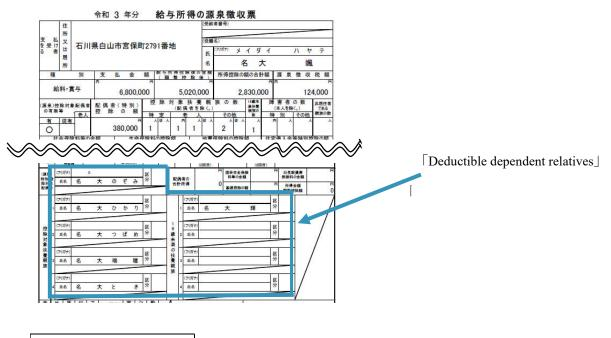
Relationship	Name	Age	Office name	Working from (month/year)
Applicant	Meidai Hikari	23	NagoyaUniversit	
Spouse	Meidai Komachi	23	Nagoya CityHall	2020/04
Other	Meidai Sakura	4	unemployed	

(i.e.)

Relationship	Meidai Hikari Meidai Ken	Age	Office name	Working from (month/year)
Applicant	Meidai Hikari	23	NagoyaUniversit	
Father	Meidai Ken	57	Nagoya CityHall	1987/04
Mother	Meidai Nozomi	51	OO Drug	2021/10

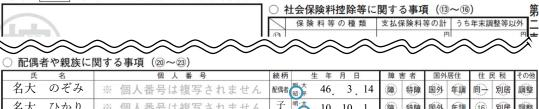
* HOW HOUSEHOLD SUPPORTERS IDENTIFY THEIR DEPENDENTS

Withholding slip



Tax Return Table 2





氏	名	個 人 番 号	統枘	生	年	月日		障温	音者	国外	居住	住身	モ 祝	その他
名大	のぞみ	※ 個人番号は複写されません	配偶者	明·大 昭·平	46.	3.	14	障	特障	国外	年調	愈	別居	調整
名大	ひかり	※ 個人番号は複写されません	子	明·大昭·平·令	10.	10.	l	障	特障	国外	年調	(16)	別居	調整
名大	つばめ	※ 個人番号は複写されません	子	明·大 昭·平·令	14.	3.	12	障	特障	国外	年調	(16)	別居	調整
名大	瑞穂	※ 個人番号は複写されません	子	明、王昭、平、令	15.	12.3	3	障	特障	国外	年調	(16)	別居	調整
名大	とき	※ 個人番号は複写されません	母	胆·大 昭·平·令	18.	11.	15	障	特障	国外	年調	(16)	別居	調整
名大	輝	※ 個人番号は複写されません	子	明中令	18.	3.	13	障	特障	国外	年調	16	別居	調整

City (town) prefectural tax return

②~② 配偶者并 配偶者等 同一生計		配フリガナ			年月日	昭 - 46	
配偶者主配偶者等	(20.5h -	第氏名名大 のぞみ		配 合計	偶 者 の 所得金額	190	1.0
四一生計	29.4	個人番号				□ 闰一生計劃 対象配偶者	偶者(的を除く。
		フリガナ	生年月		平 -	10' 10 ' 1	統排
	1	氏 名名大 ひかり	対所・別	語の 分	同居		子
23		個人番号				控除額	7.
		フリガナ	生年月	日	平	14 3 12	統指
扶	2	氏 名 名大 つばめ	国居·知 区	留の 分	同居		子
Me		個人番号				控除額	
養	1	フリガナ	生年月	B	平 -	15 12 3	統核
控	3	氏 名 名大 瑞穂	国民-別	労分	同居	•	子
17		個人番号				控除額	
除		フリガナ	生年月	H	昭 -	18 11 15	統排
1993	4	氏 名 名大 とき	区 区	優の 分	同居		母
		個人番号				控除額	
	T	フリガナ	生年月	B	平一	18 3 13	統制
16	1	氏 名 名大 輝	H R - 9	語の分	同居	7	子
16		個人番号					
控未除満	Н	フリガナ	生年月	В			統指
歴画対の	2	氏 名	同居-別	図の 分			
家伙		個人番号					
外養		フリガナ	生年月	H	·	. (*)	統制
)族	3	氏 名	国民-第1	労分		-	
		個人番号					
別属の	扶着	親族等がいる場合には、裏面「12」	に氏名、 (医	扶 養 技	除	

■ Deductible dependent relatives

■

NOTE

Although not listed here, those who are dependents of household supporters at the time of application (1st April or 1st October). Or, as stated here, if you are not a dependent of a household supporter at the time of application (1st April or 1st October), prove it in Attachment 3 Petition.

★ TO DELETE OR EDIT

Follow the same steps below to delete or edit the submenu screen in the future.



★ TO CONFIRM REGISTRATION

From this time forward, please delete and edit the submenu screen in the same way as below.



Temporarily save: Select to temporarily if you hope to enter it later. (The submenu turns orange)

Confirm: Select to confirm with the input contents. (The submenu turns green)

NOTE

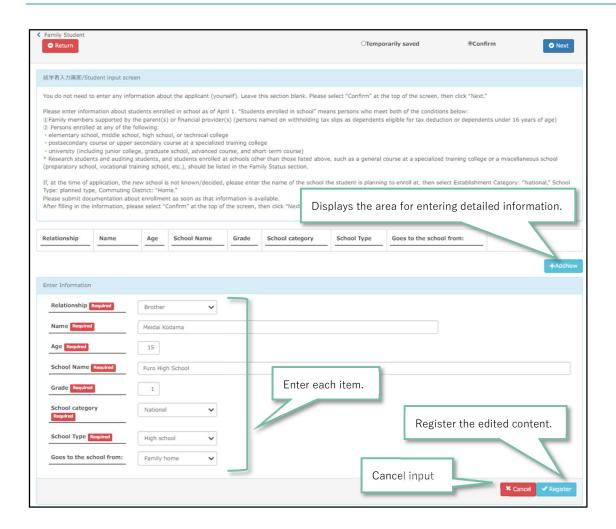
You can also make corrections after confirmation, correct each time a change occurs. However, please contact the submission destination for corrections after submitting.

	Item	
1.	Relations	
2.	Name	
3.	Age	
4.	Work place	
5.	Date of employment	
6.	Main household supporter	

イ. ENTER FAMILY STUDENT

Enter the household supporter (excluding the applicant) or the students who are dependent on the household supporter.

★ FOR NEW REGISTRATION



FAQs	6	
No.	Questions	Answers
1.	There are no students	If you are the only student, do not enter anything, select "Confirm" at the
	other than the applicant.	top right of the screen, and click "Next".
	Do I have to enter my	
	content?	
2.	At the time of application	Please enter the input information as of 1t April 1 (or 1st October) of the
	(February), my younger	application year. Therefore, first enter the high school schedule that you
	brother, a junior high	know at the time of application. You will be asked to correct the application
	school student, will be a	information after your younger brother is enrolled in the school, so please
	high school student from	apply to the submission destination along with the certificate of enrollment
	April, but he is taking the	in the school.
	exam and has not yet	(example)

	decided where to go to	Relationship: Younger brother / Name: Teru Meidai / Age: 15 years old /
	school. Can I enter junior	School name: Fuoro University Furo High School / Grade: 1 year /
	high school information?	Installation category: National / School type: High school / Attendance
		category: Home
3.	My sister goes to an	If you can get a degree / title at that school (affiliation), select the
	agricultural college. Is she	appropriate school type and enter it as a student.
	considered a student?	(i.e.) When the title of "Diploma" can be obtained at the current school
		Relationship: Sister / Name: Nagoya University Tsubame / Age: 19 years
		old / School name: Nagoya Prefectural Agricultural College / Grade: 2
		years / Installation category: Public / School type: Vocational school
		(specialized course) / School category: Outside home

(例)

Relationship	Name	Age	School Name	Grade	School category	School Type	Goes to the school from:
Brother	Meidai Koda ma	15	Furo High Sch ool	1	National	High school	Family home
Sister	Meidai Tsuba me	19	Agricultural C ollege	2	Public	Specialized training college (specialized)	Other residence

★ TO DELETE OR EDIT

Refer to page 45.

★ TO CONFIRM REGISTRATION

Refer to page 46.

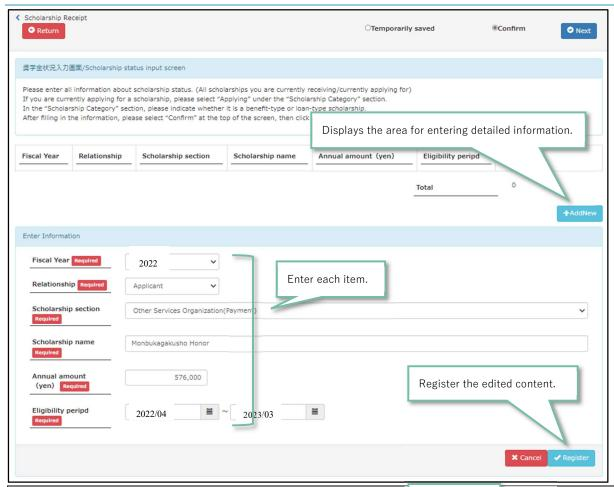
	Item
1.	Relations
2.	Name
3.	Age
4.	School
5.	Grade

6.	Category
7.	School type
8.	Commute type

ウ. ENTER SCHOLARSHIP RECEIPT

Enter the scholarships you will receive or apply for (including plans) during the application year.

★ FOR NEW REGISTRATION



FAQs	8	Cancel input
No.	Questions	Answers
1.	I'm considering applying for a	Since the content is undecided, there is no problem with "no input". If you apply for a
	scholarship, but I haven't decided	scholarship after applying for an exemption and are accepted, please contact the
	what to apply for yet. What	submission address. At that time, you may be required to revise the "Income Status
	should I do in that case?	Report" and "Interrogation Form".
2.	I will enter about applying for a	If the scholarship you have entered is rejected, please notify the submission
	scholarship, but what happens if I	destination. At that time, you may be asked to revise the "Income Status Report" and
	fail?	"Interrogation Record".
3.	I am receiving a	Enter the following:
	Monbukagakusho Honors	(i.e.)
	Scholarship, how should I enter	Scholarship category: Other scholarships (benefits)
	it?	Scholarship name: Monbukagakusho Honors Scholarship
4.	I am receiving Frontier	Enter the following:
	Fellowship Program or Frontier	(i.e.)

	Next Generation Research	Scholarship category: Other scholarships (benefits)
	Program, how should I enter it?	Scholarship name: "Frontier Fellowship Program" or "Frontier Next Generation
		Research Program"
5.	I am receiving the Excellent	Because the Excellent Graduate School Program has a variety of supports, please
	Graduate School Program, how	change the input method depending on the support.
	should I enter it?	(i.e.)
		1. If you are receiving a scholarship or Budget to Fund Research Activities for
		Students
		Scholarship category: Other scholarships (benefits)
		Scholarship name: Excellent Graduate School Program(Program name)
		2. If you are receiving a salary from employment such as RA
		Enter STATUS OF PART-TIME/REGULAR JOB.(p.53)
6.	I only receive scholarships for the	If you will receive a monthly scholarship of JPY100,000 until September when you
	remaining half year. How should	apply for the Spring Semester, please enter as follows.
	I enter the amount?	(i.e.)
		Annual amount (JPY): JPY $600,000 \Leftarrow (JPY 100,000 \times 6 \text{ months})$
		Receiving period: ~ September 2022
7.	I am receiving a scholarship at the	No need to enter.
	time of application (February),	Enter the scholarships you will receive (planned to apply for) in the year of
	but the scholarship will end in	application.
	March. Do I have to enter it?	
8.	After applying, the scholarship I	Please respond in the same way as No1.
	forgot to enter was adopted. What	
	should I do now?	

★ TO DELETE OR EDIT

Refer to page 45.

★ TO CONFIRM REGISTRATION

Refer to page 46.

	Item	Note
1.	FY	Only for the current year
2.	Relationship	
3.	Scholarship type	
4.	Scholarship name	Only if you choose Another
		Scholarship in 3.
5.	Scholarship name	
6.	Benefit period	

\pm . ENTER STATUS OF PART-TIME/REGULAR JOB

On the part-time job screen, enter the following items depending on the selection result of the application target.

For independent livelihoods

Selection of application target	Input items
If you select [Yes] in [Would you like to be certified as an independent livelihood	"Income situation of the previous year" "Current work status of regular jobs and part-time jobs"
application?	

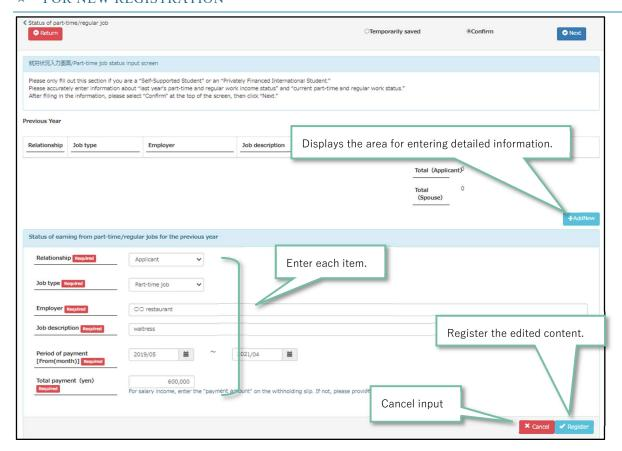
NOTE

If you apply as a general student, you are not asked for the income of the applicant.

For international students

Selection of application target	Input items
If you select [Yes] in [Would you like to be	"Income situation of the previous year"
certified by applying for an independent	"Current work status of regular jobs and part-time
livelihood?	jobs"

★ FOR NEW REGISTRATION



NOTES

For part-time jobs and regular jobs, enter the total monthly amount for each part-time job or regular job in "Entering Living Expense Information" (page 54).

FAQs	S	
No.	質問	回答
1.	I am planning to do TA on	Enter the following:
	campus. How should I enter it?	(i.e.)
		Hourly wage: JPY1,300, number of hours in charge: 30 hours, recruitment
		period: April-September 2022
		Work: Graduate School of Engineering, Nagoya University
		Date of adoption: April 2022
		Work content: TA
		Weekly working hours: Approximately 1 hour (← 30 hours ÷ 24 weeks)
		Monthly income: JPY6,500 (JPY1,300 x 30 hours ÷ 6 months)
2.	I am planning to do RA on	Enter the following.
	campus. How should I enter it?	(i.e.1: In the case of an announcement notice)
		Hourly wage: JPY1,500, number of hours in charge: 792 hours, recruitment
		period: April 2022 to March 2023
		Work: Nagoya University Graduate School of Engineering
		Date of adoption: April 2022
		Work content: RA
		Weekly working hours: Approximately 16 hours (€792 hours ÷ 48 weeks)
		Monthly income: JPY99,000 (JPY1,500 x 792 hours ÷ 12 months)
		(i.e.2: In the case of a notification of working conditions)
		Hourly wage: JPY1,482, working hours per week: 9 hours, hiring period:
		April 2022 to March 2023
		Work: Nagoya University Graduate School of Engineering
		Date of adoption: April 2022
		Work content: RA
		Weekly working hours: 9 hours
		Monthly income: JPY53,352 (JPY1,482 x 9 hours x 4 weeks)
3.	I plan to be a research	Enter in the same way as RA.
	assistant, administrative	
	assistant, and technical	
	assistant on campus. How	
	should I enter it?	

4.	TA is only for the previous	Please apply for the late change and apply for the situation as of 1st October.
	term. What should I do for the	
	fall semester?	
5.	I have decided to be hired by	Enter the expected period of time and the expected amount to be received,
	TA / RA on campus, but I have	and offer to submit the information to the submitter as soon as it is issued.
	not yet received a notice of	Please submit it as soon as it is issued.
	issuance or a notice of working	
	conditions. What should I do?	

(i.e.)

[Salesperson]

Hourly wage: JPY1,000 Work place: Seven-Eleven

Date of adoption: October 2020 Work content: Salesperson Weekly working hours: 8 hours

Monthly income: JPY32,000 (32 hours / month x JPY1,000)

[TA]

Hourly wage: JPY1,500, number of hours in charge: 30 hours, recruitment period: April-September 2022

Work: Graduate School of Engineering, Nagoya University

Date of adoption: April 2022

Work content: TA

Weekly working hours: Approximately 1 hour (← 30 hours ÷ 24 weeks)

Monthly income: JPY7,500 (JPY1,500 x 30 hours ÷ 6 months)

[RA]

Hourly wage: JPY1,500, number of hours in charge: 792 hours, recruitment period: April 2022 to March 2023

Work: Nagoya University Graduate School of Engineering

Date of adoption: April 2022

Work content: RA

Weekly working hours: Approximately 16 hours (€792 hours ÷ 48 weeks)

Monthly income: JPY99,000 (JPY1,500 x 792 hours ÷ 12 months)

Relationship	Job type	Employer	Employer TEL	Eligible from the payment for: (month/year)	Job description	Weekly working hours	Monthly income (yen)	
pplicant	Part-time job	Seven-Eleven		2020-10-01	sales staff	8	32,000	☐ Delete
pplicant	Part-time job	Nagoya Unive rsity(Enginee ring)		2022-04-01	TA	1	7,500	Delete Fide
pplicant	Part-time job	Nagoya Unive rsity(Enginee ring)		2022-04-01	RA	16	99,000	☐ Delete

★ TO DELETE OR EDIT

Refer to page 45.

★ TO REGISTER

Refer to page 46.

	Income status from part-time jobs and regular jobs in the previous year	Self-Supported Student	Privately-Financed International Student
1.	Relationship	0	0
2.	Job type	0	0
3.	Employer	0	0
4.	Job description	0	0
5.	Period of payment [From(month)]	0	0
6.	Total payment (yen)	0	0

	Current part-time and regular work status	Self-Supported Student	Privately-Financed International Student
1.	Relationship	0	0
2.	Job type	0	0
3.	Employer	0	0
4.	Employer TEL		0
5.	Eligible from the payment for: (month/year)	0	0

6.	Job description	0	0
7.	Weekly working hours	0	0
8.	Monthly income (yen)	0	0

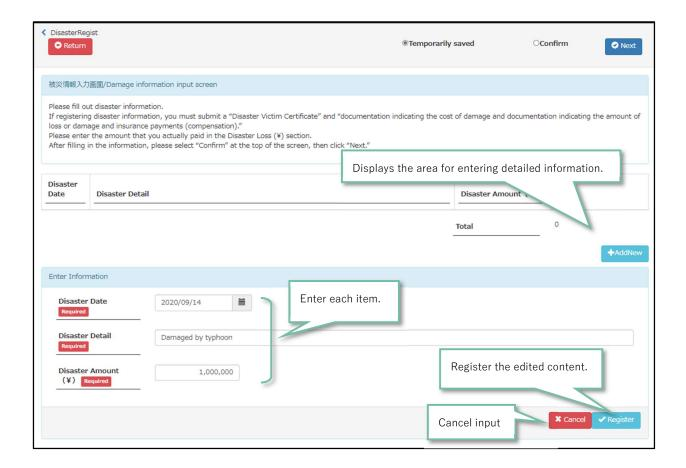
〇:入力項目

オ. ENTER DISASTER

Enter if you are a disaster-affected household.

Also, if you have selected "Yes" for the presence or absence of a catastrophic disaster in the basic information input, enter it.

★ FOR NEW REGISTRATION



(Applicable requirements)

- 1. Fire, storm, flood and burglary damage within 6 months at the time of application by the student in Japan or the student's educational sponsor (within 1 year before enrollment for the exemption for the period to which the new enrollee belongs) Being recognized as an increase in spending or a decrease in income over the long term in the future due to damage caused by.
- The student himself / herself or the student's educational sponsor in Japan has been affected by the catastrophic disaster.
- 3. Submit the following documents certifying 1 or 2 above.
 - · Damage certificate
 - Documents showing the amount of damage (quotation or receipt, etc.)
 - Documents showing payment (compensation) of non-life insurance money, etc.

NOTE

Of the privately funded international students, disasters in their home countries are not covered.

★ TO DELETE OR EDIT

Refer to page 45.

★ TO CONFIRM REGISTRATION

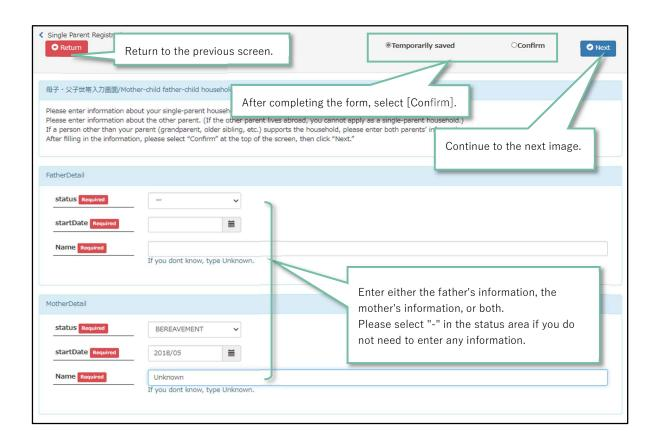
Refer to page 46.

	Item
1.	Date of desaster
2.	Detail
3.	Disaster amount (JPY)

カ. ENTER SINGLE PARENT

Enter information about single-mother and single-parent households.

★ TO REGISTER AND EDIT



[Applicable requirements]

- 1. If you do not have either a father or a mother
- 2. If you do not have both a father and a mother
- 3. Submit one of the following documents certifying 1 or 2 above
 - A copy of the withholding slip for 3 years of Reiwa, a copy of the final tax return for 3 years of Reiwa (Table 2), a copy of the Reiwa 4th year city (town) prefectural tax return (the widows / single parent deduction column is checked)
 - Those who can confirm that they are receiving the survivor's pension
 - Items that can be confirmed to receive child-rearing allowance
 - A copy of the family register or an extract (issued within 3 months from the time of submission)
 - If there is anything that can be proved other than the above documents, please submit it immediately. In that case, please explain where and what you are proving on the document.

NOTES

Privately funded international students who are single-parent households in their home country are not eligible.

In addition, if the following 1 to 6 are applicable to a single-parent household, the single-parent deduction may be applied.

- 1. Households of mother or father and children under 18 years old *
- 2. Households of mother or father, children under 18 years old * and grandparents who are 60 years old or older and are dependent on household supporters
- 3. Households of children under 18 years old *
- 4. Households of grandparents and children under 18 years old *
- 5. Households of siblings without spouse and children under the under 18 years old *
- 6. Households of siblings without spouse, children under 18 years old * and grandparents dependent on household supporters
- * "Children under the age of 18" refers to those who are 18 years of age or older (including themselves) and those who do not have financial strength due to long-term medical treatment or physical and mental disabilities.

* AN EXAMPLE OF HOW TO CHECK A SINGLE - PARENT HOUSEHOLD

Withholding slip 未 外 死 災 Z 本人が障害者 とり 成 亡 害 玉 特 退 年 0) 職 者 別 婦 親 者 欄 他





FAQs	FAQs				
No.	Question	Answer			
1.	I'm a single-mother household, but I	Enter the following in the father information field.			
	don't know the name because I haven't	(example)			
	had a father since I was born.	Father: By student / May 1998 * / Unknown			
	How should I enter it?				

		(* Please set the start time to the date of birth of the
		applicant)
2.	I have already died from my parents	Enter both father information and mother information as
	and live in the dependents of my	follows.
	grandparents.	(example)
		Father: Bereavement / February 2007 / MEIDAI Tsubasa
		Mother: Bereavement / July 2015 /MEIDAI Nozomi
3.	I'm an independent livelihood, but I'm	Enter the following in the father information field.
	separated from my spouse, and I'm a	(i.e.)
	two-person household with an	Father: Birth / June 2020 / MEIDAI Tsubasa
	elementary school child.	

★ TO DELETE OR EDIT

Refer to page 45.

★ TO CONFIRM REGISTRATION

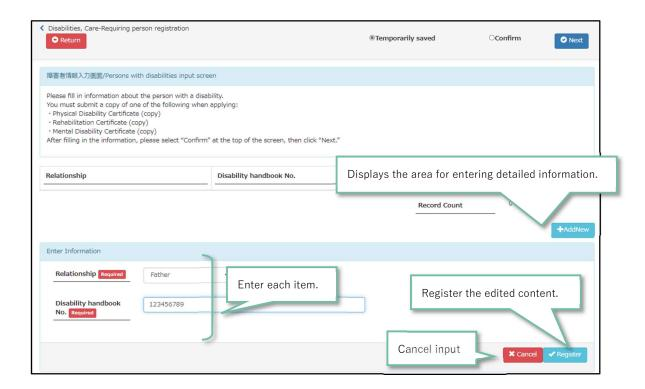
Refer to page 46.

	Information of father and mother
1.	Situation
2.	Stated date
3.	Nama

‡. ENTER DISABILITIES

Enter the information of the person with a disability (or the appropriate person).

★ FOR NEW REGISTRATION



[Applicable requirements]

- 1. There is a person who falls under any of the following among the members of the household
 - ① Persons who have or are equivalent to a physical disability certificate, mental health and welfare certificate, or nursing certificate
 - 2 Persons who have been certified as having a pollution illness and who have physical disabilities due to the pollution
 - 3 Atomic bomb survivors with impaired physical or other functions
 - Those who are constantly in a state of lacking the ability to judge the matter due to mental disabilities, or those who are judged to be intellectually disabled
- 1. Submit one of the following documents certifying 1. above
 - Physical disability certificate
 - Rehabilitation notebook
 - Mental Health and Welfare Handbook
 - Issuance of A-bomb survivor health handbook
 - Atomic bomb survivor health handbooks
 - If you have any documents other than the above that can be proved, please submit them. In that case, please explain where and what you are proving on the document.

★ TO DELETE OR EDIT

Refer to page 45.

★ TO CONFIRM REGISTRATION

Refer to page 46.

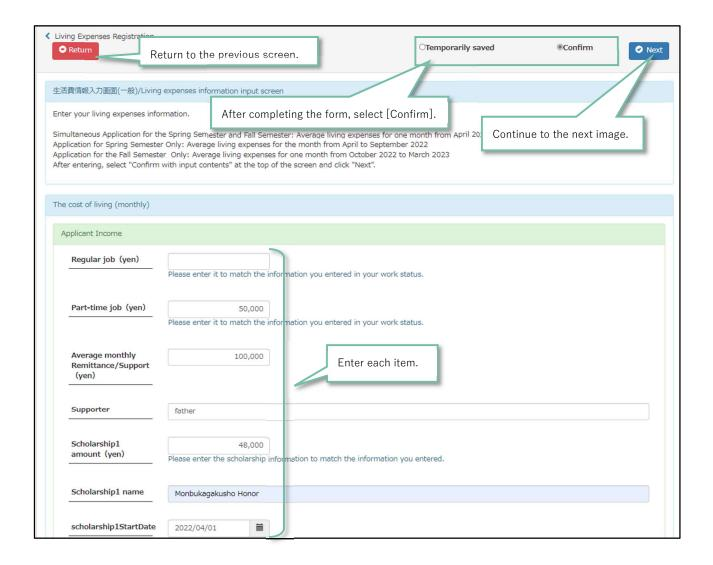
	Item			
1.	Relationshoip			
2.	Dsability No.	Crtificate		

ク.ENTER LIVING EXPENSES

Entered by independent livelihoods and privately funded international students

Be careful not to make an error with the scholarship receipt status and part-time job information input.

★ TO REGISTER, EDIT AND CONFIRM



FAQs		
	lı	ncome
No.	Question	Answer
1.	We will apply for the scholarship at the	Enter the monthly amount of scholarship. After receiving the
	same time in the spring and fall	payment, it will be changed to remittance, apply for the fall
	semesters, but the scholarship will end in	(change) semester.
	the spring semester (end of September).	
	From the fall semester, I plan to have my	
	parents remit that amount. How should I	
	enter it?	
2.	I have several types of part-time jobs.	Please enter all at once. However, please make sure that the
	Can I enter the amounts all at once?	amount is the same as the total monthly amount of part-time jobs
		entered in "Enter part-time job status".
		(i.e.)
		In part-time job status input
		Seven-Eleven: JPY 32,000 / month
		TA: JPY 7,500 / month
		RA: JPY 99,000 / month
		Total: JPY 138,500 / month
		Entering living expenses information Same amount
		Part-time job: JPY 138,500 / month
3.	What is other income?	If you have income that does not apply to the input items, please
		use it.
	Ехр	penditure
No.	Question	Answer
1.	Can I enter only the rent for housing	Check the lease agreement, and if there are any of the following
	expenses?	items, please add them to the rent and enter them.
		(i.e.)
		Management fee, common service fee, neighborhood association
		fee, support fee, transfer (withdrawal) fee, parking fee
		* However, please enter the water bill, electricity bill, etc. in the
		utility bill.
2.	What is the communication cost?	It is the cost of mobile phones, the Internet, etc.
3.	The cost of mobile phones is paid by	Enter it for the cost of what you use.
	parents in their home countries.	
	Do I have to type in this case?	

II. TUITION FEE EXEMPTION STUDENT APPLICATION SYSTEM. 5. ENTERING MORE INFORMATION

4.	What is daily living expenses?	Sanitary goods such as toilet paper, tissue paper, masks,
		detergents, clothing such as clothes, underwear, shoes, and other
		expenses for daily life.
5.	Where do I enter the national pension?	Enter in Others (Savings, etc.)

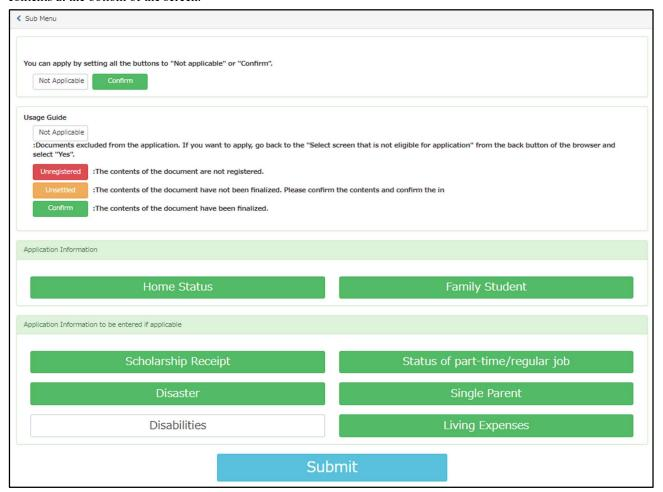
★ VIEW ITEM LIST

	Income	;	
	本人収入・配偶者収入	独立生計者	私費外国人留学生
1.	Regular job (yen)	0	0
2.	Part-time job (yen)	0	0
3.	Average monthly Remittance/Support (yen)	0	0
4.	Supporter	0	0
5.	Scholarship1 amount (yen)	0	0
6.	Scholarship1 name	0	0
7.	Scholarship1 Start Date	0	0
8.	Scholarship1 End Date	0	0
9.	Scholarship2 amount (yen)	0	0
10.	Scholarship2 name	0	0
11.	Scholarship2 StartD ate	0	0
12.	Scholarship2 End Date	0	0
13.	Scholarship3 amount (yen)	0	0
14.	Scholarship3 name	0	0
15.	Scholarship3 Start Date	0	0
16.	Scholarship3 End Date	0	0
17.	Savings, etc. (yen)	0	0
18.	Debt amount (yen)		
19.	Other miscellaneous income (yen)	0	0

	支出		
	本人(配偶者)支出	独立生計者	私費外国人留学生
1.	House Kb	-	0
2.	Housing expenses (yen)	0	0
3.	Utility expenses (water,lighting,fuel) (yen)	0	0
4.	Food expenses (yen)	0	0
5.	Books and educational expenses (yen)	0	0
6.	Communication expenses (yen)	0	0
7.	Transportation expenses (yen)	0	0
8.	Health insurance premiums (yen)	0	0
9.	Daily living expenses (yen)	0	0
10.	Spouses tuition (yen)	0	0
11.	OtherExpenses (yen)	0	0

(3) SUBMENU SCREEN (AFTER INPUT IS COMPLETED)

After confirming the input of all items (all input items are displayed in white or green), click [Apply with the above contents at the bottom of the screen.



(4) CONFIRMATION SCREEN

This is the completion screen.

An email will be sent automatically after registration is completed.


The required documents will be displayed, please submit by the application deadline.

If there are any documents that are not in time for submission, please notify the submission destination immediately and submit them later. In addition, if there are items to be confirmed during the examination stage, we may ask you to submit additional documents that were not displayed on this screen.

NOTE

In order to check this screen again, it is necessary to proceed from the consent screen due to the exemption system, so it is recommended to save the image as a screenshot etc.

II. TUITION FEE EXEMPTION STUDENT APPLICATION SYSTEM. 5. ENTERING MORE INFORMATION

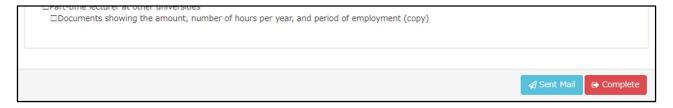


★ PRESSING THE COMPLTE

An email will be sent automatically after registration is completed.

After confirming the application details, click the [Complet].

If you need to send the email again, click [Send Mail].



★ SEND EMAIL

After sending the email, the following message will be displayed.



★ EMAIL CONTENT

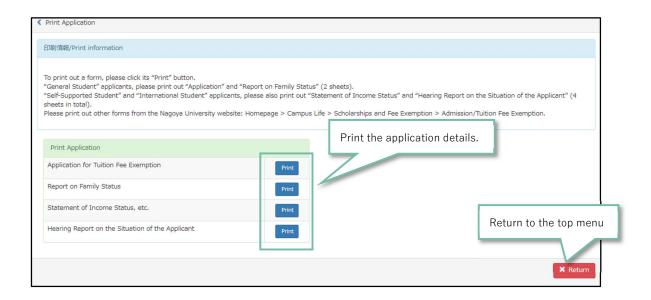
Check if you received the following email to your registered email address



6. TO PRINT

(1) APPLICATION DETAILS PRINT SCREEN

Various application forms will be output based on the entered application details.



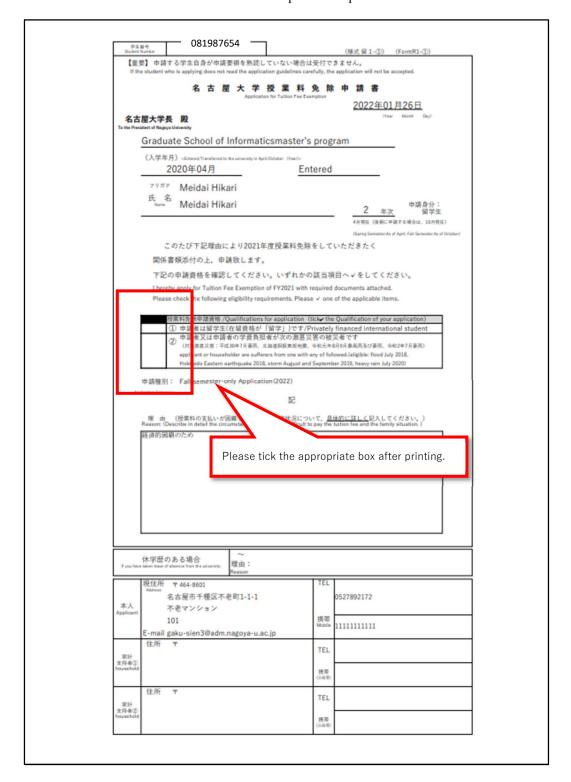
		様式の種類	General Student	Self- Supported Student	Privately-F inanced International Student
Sheet	1-①	授業料免除申請書	0	0	
Sheet	R1-①	Nagoya University Tuition Fee Exemption Application Form			0
Sheet	1-2	家庭状況調書	0	0	
Sheet	R1-2	Family Situation Survey Report			0
Sheet	2	収入状況等申告書		0	
Sheet	R2	Income status report			0
Sheet	3	事情聴取調書		0	0

(2) APPLICATION DOCUMENT SAMPLE

> TUITION FEE EXEMPTION APPLICATION (PRIVATELY FUNDED INTERNATIONAL STUDENTS)

All privately funded international students must submit

* The contents entered in the basic information input will be printed.




➤ FAMILY SITUATION SURVEY (PRIVATELY FUNDED INTERNATIONAL STUDENTS)

(本人の通学区分のみ基本情報にて入力した内容です)

All privately funded international students must submit

* The contents entered in the detailed information input will be printed.



[Confirmation items at the time of correction]

Upper part of this form ... Entering the home status

Lower part of this form ... Entering basic information

Right centre of this form ... Entering student information

Bottom right of this form ... Entering detailed information for single-parent household information, disability information, Disaster information

> INCOME STATUS REPORT (INDEPENDENT LIVELIHOOD)

All independent livelihoods must submit

		収	入	状	況 等	申	告 書	(独立生計	忍定希望者用	用)		
① 奨	学金の受	給状況	(受	砂給していない	場合は、無に	チェックレ	してください	١)				
	続柄	年度		金名称(給付		奨学	金名称	月割		受給期		備考
-	本人	2021 日	本学生	支援機構奨学	金 (1種)				円(yen) ZC 円(yen)	020年04月~2	2021年03月	
									円(yen)			
									円(yen) 円(yen)			
								F	円(yen)			
									円(yen) 円(yen)			
									円(yen)			
		奨学金を受給して						F	円(yen)			
	○前年(1, 短期のも 辞めてい ○独立生計 に貼って ○独立生計 ○独立生計	月~12月)の 3 の、所得証明: るものも記入 者は記入した: 提出してくだ 者は前年1月1 者は前年1月1 ください。	定 なべての 書に記載してくか 収入に移さい。 日以降い	載されないもの ださい。 未申 関する 源泉徴 に就職・転職	る収入が : 記入してくた Dもすべて記。 ちの収入があ・ 又票(写)ま をした場合、!	なかった さい。 入してくださ った場合、虚 たは確定申告 助務先にて勤	為の申請とな 書第一表及び 務開始月から	ります。 第二表(第三 の給与見込	:表)(写)を 証明書(別)	「貼付台紙 紙○)を作成	し、提出して	
	○前年(1, 短期のも 辞めてい ○独立生計 に貼って ○独立生計 ○独立生計 提出して	月~12月)の 3 の、所得証明: のものも記入 きは記入した! 提出してくだ 接出は年1月2 者は前年1月1	たべての書に記載してくか 以入に聞きい。 日以降に日以降に日以降に	E 職 によ 2収入を下欄に 載されないもの ださい。未申れ 関する源泉徴い に就職・転職・ に退職・廃業・	る収入が 記入してくた のもすべて記。 告の収入があ・ 2票(写)ま? をした場合、; をした場合、;	なかった さい。 入してくださ ったは確定申告 動務先にて 退職・廃業の	為の申請とな 書第一表及び 務開始月から 証明書または	ります。 第二表(第三 の給与見込 退職日の記	表)(写)を 証明書(別編 載のある勤	「貼付台紙 紙○)を作成 が務先の前年	し、提出しての源泉徴収票	
	○前年(1. 短期のでは ・・・・・・・・・・・・・・・・・・・・・・・・・・・・・・・・・・・・	月~12月)のす の、所得証明: るものも記入した: 者は記入しただ 者は前年1月1 ください。 学・他大学で! アルバイト・5	定式である。 では、	を職により収入を下欄に就されないものにさい。 未申付間 はいい はい	る収入が 記入してくた のもすべて記。 告の収入があ・ 2票(写)ま? をした場合、; をした場合、;	なかった こさい。 入してくださ った場合、虚 たは確定申告 助務先にて 歌及戦・廃業の 、 年間時間影	為の申請とな 書第一表及び 務開始月から 証明書または 対、雇用期間の 勤務	ります。 第二表(第三 の給与見込 退職日の記 のわかる書類	表)(写) を 証明書(別) 載のある勤 種の写を提 支払を受	「貼付台紙 紙○)を作成 動務先の前年 出してくだ。	し、提出して の源泉徴収票さい。	を事
1	○前年(1. 短期のもい) 一致独立生計 に貼って計 に独立生計 の独立生計 それる生計 それる生計	月~12月)の3 の、所得証明: るものも記入した。 者は記入したに 提出してくだ 者は前年1月2 者は前年1月1 ください。 学・他大学で	定式である。 では、	を職により収入を下欄に 成されないもの ださい。未申行 関する源泉徴い に放職・転職・ に退職・廃業・ ている者は、	る収入が 記入してくた のもすべて記。 ちの収入があ ・ 又票(写)ま をした場合、 をした場合、 ・ ・ ・	なかった こさい。 入してくださ った場合、虚 たは確定申告 助務先にて 歌及戦・廃業の 、 年間時間影	為の申請とな 書第一表及び 務開始月から 証明書または な、雇用期間の	ります。 第二表(第三 の給与見込 退職日の記 のわかる書類	表)(写) を 証明書(別) 載のある勤 種の写を提 支払を受	「貼付台紙 紙○)を作成 動務先の前年 出してくだ。	し、提出して の源泉徴収票 さい。 受給総額 670,000円(ye	を 事 n)
1 2 3	○前年(1. 短期のでは ・・・・・・・・・・・・・・・・・・・・・・・・・・・・・・・・・・・・	月~12月)のす の、所得証明: るものも記入した: 者は記入しただ 者は前年1月1 ください。 学・他大学で! アルバイト・5	定式である。 では、	を職により収入を下欄に就されないものにさい。 未申付間 はいい はい	る収入が 記入してくた のもすべて記。 ちの収入があ ・ 又票(写)ま をした場合、 をした場合、 ・ ・ ・	なかった さい。 入してくださ った場合、虚 たは確定申告 助務先にて勤 退職・廃業の (i、年間時間)	為の申請とな 書第一表及び 務開始月から 証明書または 対、雇用期間の 勤務	ります。 第二表(第三 の給与見込 退職日の記 のわかる書類	表)(写) を 証明書(別) 載のある勤 種の写を提 支払を受	「貼付台紙 紙○)を作成 動務先の前年 出してくだ。	し、提出して の源泉徴収票 さい。 受給総額 670,000円(ye 円(yel	を 事 n)
2	○前年(1. 短期のでは ・・・・・・・・・・・・・・・・・・・・・・・・・・・・・・・・・・・・	月~12月)のす の、所得証明: るものも記入した: 者は記入しただ 者は前年1月1 ください。 学・他大学で! アルバイト・5	定式である。 では、	を職により収入を下欄に就されないものにさい。 未申付間 はいい はい	る収入が 記入してくた のもすべて記。 ちの収入があ ・ 又票(写)ま をした場合、 をした場合、 ・ ・ ・	なかった さい。 入してくださ った場合、虚 たは確定申告 助務先にて勤 退職・廃業の (i、年間時間)	為の申請とな 書第一表及び 務開始月から 証明書または 対、雇用期間の 勤務	ります。 第二表(第三 の給与見込 退職日の記 のわかる書類	表)(写) を 証明書(別) 載のある勤 種の写を提 支払を受	「貼付台紙 紙○)を作成 動務先の前年 出してくだ。	し、提出して の源泉徴収票 さい。 受給総額 670,000円(ye	を 事 n) n)
2	○前年(1. 短期のでは ・・・・・・・・・・・・・・・・・・・・・・・・・・・・・・・・・・・・	月~12月)のす の、所得証明: るものも記入した: 者は記入しただ 者は前年1月1 ください。 学・他大学で! アルバイト・5	定式である。 では、	を職により収入を下欄に就されないものにさい。 未申付間 はいい はい	る収入が 記入してくた のもすべて記。 ちの収入があ ・ 又票(写)ま をした場合、 をした場合、 ・ ・ ・	なかった さい。 入してくださ った場合、虚 たは確定申告 助務先にて勤 退職・廃業の (i、年間時間)	為の申請とな 書第一表及び 務開始月から 証明書または 対、雇用期間の 勤務	ります。 第二表(第三 の給与見込 退職日の記 のわかる書類	表)(写) を 証明書(別) 載のある勤 種の写を提 支払を受	「貼付台紙 紙○)を作成 動務先の前年 出してくだ。	し、提出して の源泉徴収票 さい。 受給総額 670,000円(ye 円(yel 円(yel	を 事 n) n) n)
2 3 4	○前年(1.もい) 短期がは、 会社のも、 会社のも、 会社のも、 会社のも、 会社のも、 会社のも、 会社のも、 会社のも、 会社のも、 会社のも、 会し、 会し、 会し、 会し、 会し、 会し、 会し、 会し、 会し、 会し	月~12月)のす の、所得証明: るものも記入した: 者は記入しただ 者は前年1月1 ください。 学・他大学で! アルバイト・5	定 定 定 を で で で で で で で で で で で で で で で で	を職により収入を下欄に就されないもの。 ま中間間する源泉徴いに成職・転職・に退職・廃業・こいる者は、「動の飲食店	る収入が ; 記入してくた のもすべて記え ちの収入があ ・ 又 栗(写)ま ; をした場合、; ・ ・ ・ ・ ・ ・ ・ ・ ・ ・ ・ ・ ・ ・ ・ ・ ・ ・ ・	なかった さい。 入してくださ った場合、虚 たは確定申告 助務先にて勤 退職・廃業の (i、年間時間)	高の申請とな 書第一表及び 務開始月からは 証明書または 、雇用期間の 勤務行 ジ打ち	ります。 第二表(第三 の給与見込) 週職日の記 のわかる書類	表)(写)を 証明書(別) 載のある勤 直の写を提 支払を5 2019年05月	「貼付台紙 紙○)を作成 動務先の前年 出してくだ。	し、提出して の源泉徴収票 さい。 受給総額 670,000円(ye 円(yei 円(yei 円(yei	を 事 n) n) n) n)

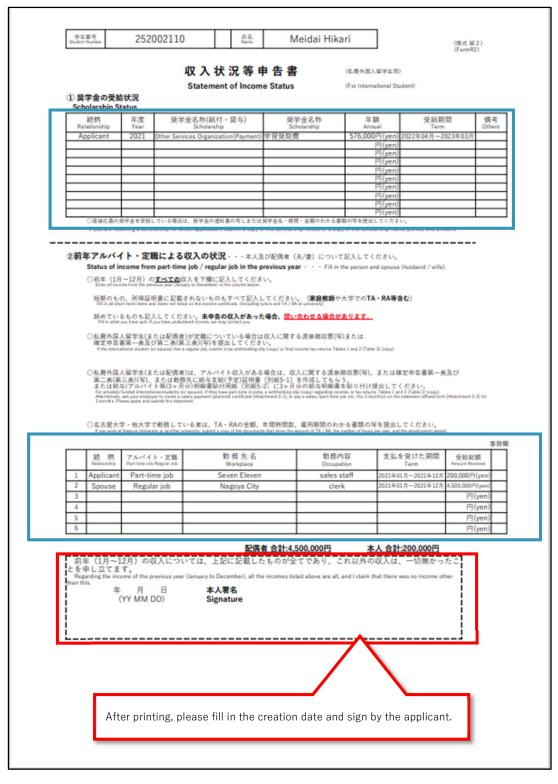
[Confirmation items at the time of correction]

Upper part of this form ... Entering scholarship status

Lower part of this form ... Entering basic information

➤ INCOME STATUS REPORT (PRIVATELY FUNDED INTERNATIONAL STUDENT)

All privately funded international students must submit

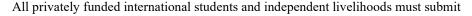


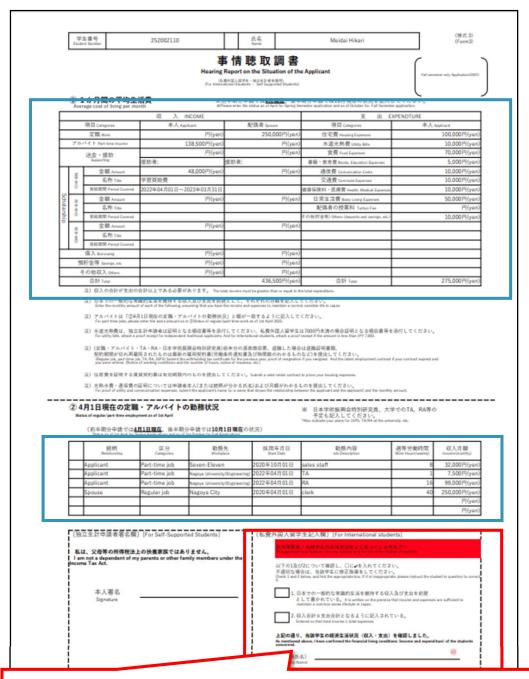
[Confirmation items at the time of correction]

Upper part of this form ... Entering scholarship status

Lower part of this form ... Entering basic information

> INTERROGATION RECORD





fter printing out the form, please have it ved and signed by your academic advisor or a teacher who knows about your living situation. If it is difficult for you to fill out the form in person, please send the data of this form to your teacher and have him/her return the signed form to you, or submit an e-mail message indicating that he/she has reviewed it.

[Confirmation items at the time of correction]

Upper part of this form ... Entering living expenses information for entering detailed information Lower part of this form ... Entering the part-time job status of detailed information

III. LIST OF REQUIRED DOCUMENTS TO BE SUBMITTED

1. DOCUMENTS REQUIRED FOR SUBMISSION

The required documents to be submitted differ depending on the applicant's application content.

The application details are the Admission Fee / Tuition Fee Exemption Application system ▷ Detailed information input ▷ "Yes" is selected in the "Selection of application target" question.

The content of the question will be posted here again, so please check which question you answered "yes" to. Then, read the notes on the displayed documents carefully and submit the one that covers all the necessary information.

★ LIST OF QUESTIONS FOR SELECTING THE APPLICATION TARGET

Gener	al or Self-Supported Student
Q-1	Do you Independent livelihood ?
	※If you selected "No" for Q-1, you do not need to select Q-2 to Q-10.
	※If you do not meet all the requirements of Q-2 to Q-5, you cannot apply for independent livelihood.
Q-2	Does it fall under any of the following A to C?
	A: The person (including the spouse) has income (salary income or income) exceeding 1,030,000 yen per
	year, income declarations are made for that income, and an income certificate is issued.
	B: Salary income (e.g., salary scholarship (annual amount), total amount including part-time job) or income
	is expected to exceed 1,030,000 yen for the person (including spouse)
	C: A person who has retired (took leave of absence, etc.) and has become incomeless for admission to the
	University, and lives on savings at work, and the deposit balance exceeds 1,030,000 yen
Q-3	Is the applicant a dependent relative of a parent or other (excluding spouse) under the Income Tax Act and
	social insurance?
Q-4	Are you separated from the parents of the applicant (or spouse)?
Q-5	Does the applicant receive financial assistance from parents or the like (excluding spouses)?
	**The applicant and spouse must pay all necessary living expenses.
Q-6	Does the applicant or spouse have income from a part-time job or a regular job?
Q-7	Does the applicant or spouse receive a scholarship or applied for a scholarship?
	**Please select "No" if you are a general applicant and receiving or applying for the JASSO
	scholarship(benefit).
Q-8	(If I have received or applied for a scholarship) Is the scholarship applied directly?
Q-9	Are there any applicants and spouses who have been hired as Research Fellow of the Japan Society for the
	Promotion of Science?
Q-10	Do applicants and spouses work at Nagoya University or other universities?
Q-11	Do household supporters have salary income (including part-time jobs) and have been working before 1st
	January 2021?
Q-12	Do household supporters have salary income (including part-time jobs) and have been working since 2nd
	January 2021?

Q-13	Do household supporters (including self-employed) have any income other than salary income (including
	internal employment), or is the household supporter a salaried employee who files tax returns?
Q-14	Did household supporters retire or go out of business in the middle of the previous year (2021) or the current
	year (2022)?
Q-15	Did household supporters change jobs, open, retire, or close their businesses in the middle of the previous
	year or in the current year?
Q-16	Are household supporters a recipient of unemployment benefits or are they on leave at the time of
	application?
Q-17	Are household supporters pensioners?
Q-18	Do household supporters receive injury and illness allowances?
Q-19	Do households have students in Japan who exclude compulsory education?
Q-20	Is the household a mother-child household or a father-child household?
Q-21	Has the applicant or the applicant's parents' house been damaged by wind, flood, etc. within 6 months (or
	within 1 year for new students)?
Q-22	Are there any family members with disabilities?
Q-23	Does the applicant have a repeat year or standard period of study?
Q-24	Is there anything that needs special explanation?
Q-25	(Please select "Yes" only for applicable undergraduate students)Are you an undergraduate student before
	2019 and are not eligible to apply for the Higher Education Study Support System?
Q-26	(Please select "No" if you are self-supported student) Is the applicant an out-of-home student whose family
	lives in Aichi, Gifu, or Mie? (Enter only for general student: No input for self-supported student)
Q-27	(Please select "No" if you are self-supported student)Did the applicant's educational sponsor pass away within
	6 months (1 year for new students)?
Q-28	(Please select "No" if you are self-supported student)Is the applicant's household a welfare recipient
	household?

Private	ely-Financed International Student
Q-1	Does the household supporter, excluding the applicant, reside in Japan?
	If you selected "No" for Q-1, you do not need to select Q-2 to Q-10.
Q-2	Do household supporters have salary income (including part-time jobs) and have been working before 1st
	January 2021?
Q-3	Do household supporters have salary income (including part-time jobs) and have been working since 2nd
	January 2021?
Q-4	Do household supporters (including self-employed) have any income other than salary income (including
	internal employment), or is the household supporter a salaried employee who files tax returns?
Q-5	Did household supporters retire or go out of business in the middle of the previous year or the current year?
Q-6	Did household supporters change jobs or open in the middle of the previous year or the current year?
Q-7	Are household supporters jobless benefit recipients?

III. LIST OF REQUIRED DOCUMENTS TO BE SUBMITTED 1. DOCUMENTS REQUIRED FOR SUBMISSION

Q-8	Are household supporters pensioners?
Q-9	Do household supporters receive injury and illness allowances?
Q-10	Is the household a mother-child household or a father-child household?
Q-11	Did you suffer damage such as wind and flood damage within 6 months (1 year for new students)?
Q-12	Are there any family members with disabilities?
Q-13	Does the applicant or spouse have income from a part-time job or a regular job?
Q-14	Are household supporters taking leave of absence at the time of application?
Q-15	Does the applicant or spouse receive a scholarship or applied for a scholarship?
Q-16	(If I have received or applied for a scholarship) Is the scholarship applied directly?
Q-17	Are there any applicants and spouses who have been hired as Research Fellow of the Japan Society for the
	Promotion of Science?
Q-18	Do applicants and spouses work at Nagoya University or other universities?
Q-19	Do households have students in Japan who exclude compulsory education?
Q-20	Does the applicant have a repeat year or standard period of study?
Q-21	Is there anything that needs special explanation?

2. DOCUMENTS

(1) DOCUMENTS THAT CAN BE PRINTED WITHIN THE ADMISSION FEE EXEMPTION / TUITION FEE EXEMPTION SYSTEM

As stated in the remarks, this is a document that must be submitted by the relevant person.

No.	Documents	Notes
1	[Form 1-①] Nagoya University Tuition Fee	All must be submitted
1.	Exemption Application Form	
2.	【Form 1-②】Family Situation Survey Report	All must be submitted
2	[Form 2] Income status report	Self-Supported Student and privately funded international
3.	Form 21 income status report	students are required to submit
4	[Farmer 2] Indonesia and an area of the control of	Self-Supported Student and privately funded international
4.	[Form 3] Interrogation record	students are required to submit

(2) DOCUMENTS THAT CAN BE DOWNLOADED FROM THE NAGOYA UNIVERSITY WEBSITE

This is a document to be submitted only by the relevant person.

No.	Documents	Important Notes	Reason for necessity Questions for selecting application targets (pages 78 to 80)	Issue location
1.	【Form 1】 Submission Form for Income Certificate	Submit when submitting application documents No submission required for Fall Aapplication		
2.	【Form 2】 School Identification		【General · Self-Supported Student】 Q. 19 【Privately-Financed International Student】 Q. 19	
3.	【Form 3】 Expected Salary Certificate		【General · Self-Supported Student】 Q. 12, 15 【Privately-Financed International Student】 Q. 3, 6	Workplace
4.	【Form 4】 Satement		【General · Self-Supported Student】 Q. 24 【Privately-Financed International Student】 Q. 21	

	【Form 5-1】	Not required if you	【Privately-Financed International	Workplace
5.	Salary Payment (Estimated)	submit 【Form 5-2】	Student	
	Certificate		Q. 13	
	【Form 5-2】	Not required if you	【Privately-Financed International	
6.	Monthly Payment Details of	submit 【Form 5-1】	Student	
	Part-Time Job (for 3months)		Q. 13	
		Submit only those	【General Student】	
	【Form 6】	undergraduate students	Q. 25	
7.	Higher education study	enrolled before 2019		
/ •	support system application	who are not certified by		
	eligibility confirmation	the higher education		
		study support system.		
			[General · Self-Supported Student]	
	[Form 7]		Q. 23	
8.	Inevitable Reason		【Privately-Financed International	
	mevitable Keason		Student	
			Q. 20	

(3) DOCUMENTS SUBMITTED BY ALL APPLICANTS FOR ADMISSION FEE EXEMPTION (DEFERRAL OF COLLECTION)

This is a document that everyone submits regardless of the question.

No.	Documents	Important Notes	Issue
			location
1.	Nagoya University Admission Fee Exemption/Deferred Payment Application Form	You can download it from Nagoy University website	
2.	Your latest Income (tax) Certificate FY2022 ("Shotoku Shomeisho") issued by your municipal government. *Please check the "notes" on the right for details on the required contents. *The name of the certificate may be "Municipal / Prefectural Resident Tax (Tax Exemption) Certificate". **This is not required for students admitted in October 2022.	 Only applicants for Admission Fee Exemption / collection deferment for April Admission are required to submit Those of household supporters according to application status The amount of income, city / prefectural tax, various deductions, and the number of dependents must be clearly stated. If a certificate with all details is not issued, submit a "tax or tax exemption certificate" and an "Income Certificate" together. NOTE It cannot be issued if there is no resident registration in Japan on 1st January, 2021. It cannot be issued if there is no resident registration in Japan by 1st January, 2022. In that case, contact the submission address. 	Municipality

(4) DOCUMENTS SUBMITTED BY ALL APPLICANTS FOR TUITION FEE EXEMPTION

No.	Documents	Important Notes	Issue location
1.	Your latest Income (tax)	© Those of household supporters according to application status	Municipality
	Certificate FY2022	• The amount of income, city / prefectural tax, various	
	("Shotoku Shomeisho")	deductions, and the number of dependents must be clearly	
	issued by your municipal	stated.	
	government. *Please	• If a certificate with all details is not issued, submit a "Tax or	
	check the "notes" on the	Tax Exemption Certificate" and an "Income Certificate"	
	right for details on the	together.	
	required contents. *The	NOTE	
	name of the certificate	• "Income and Taxation Certificate 2022" will be issued after 1st	
	may be "Municipal /	June 2022 in principle.	
	Prefectural Resident Tax	• It cannot be issued if there is no resident registration in Japan by	
	(Tax Exemption)	1 st January, 2022.	
	Certificate".		
2.	Resident Record	©Those of household supporters according to the application	Municipality
	("Juminhyo")	pattern (status)	
		• Must be issued within 3 months of submission	
		• There is a statement that it is for "all households	
		My Number is not listeded	
		• Privately funded international student have a status of residence	
		"study abroad"	

(5) DOCUMENTS SUBMITTED BY THE PERSON CONCERNED

NOTE

For duplicate documents, please submit a part of the original.

Submit copies of required documents that are specified as "(copy)" below, and originals for those that are not specified as "(copy)".

No.	Documents	Important Notes	Reason for necessity Questions for selecting application targets (pages 78 to 80)	Issue location
1.	Medical certificate etc.	It is stated that the tuition fee	[Applicants for Admission	Municipality
	created by a doctor	bearer is currently undergoing	Fee Exemption for	
		medical treatment for a period of 6	Japanese undergraduates	
		months or more as of the time of	should submit only when	
			applicable	

		application (1st April or1st		
		October).		
2.	Withholding Certificate for the previous year (copy)	 Can be used as proof of retirement date if there is a description of retirement date If there is a check in the widows / single-parent deduction column it can also be used as proof of a mother-child father-child household. 	【General · Self-Supported Student】 Q- 11, 12, 14, 15 【Privately-Financed International Student】 Q- 2, 3, 5	Workplace
3.	Income Tax Return for the previous year (copy)*	 If there is a check in the widows / single-parent deduction column in Table 2, it can also be used as proof of a mother-child father-child household. If there is a statement such as "There is a separate sheet" in the income breakdown, also submit the additional sheet. 	【General·Self-Supported Student】 Q- 13 【Privately-Financed International Student】 Q- 2, 3, 4, 5	Tax office, Municipality
4.	City (town) Prefectural Tax Return 2022 (copy)* • Front • Back side * This copy here means a copy or receipt of what you have created and entered.	If there is a check in the widows / single-parent deduction column it can also be used as proof of a mother-child father-child household.	【General · Self-Supported Student】 Q- 13, 20 【Privately-Financed International Student】 Q- 4, 10	Municipality
5.	Annual Income and Expenditure Forecast Statement (Free style)	Creating an estimate of income and expenses for one year from the date of starting a business	【General · Self-Supported Student】 Q- 15 【Privately-Financed International Student】 Q- 5	
6.	Certificate of Retirement from previous job	Retired person name, retirement date, retired workplace name required	【General · Self-Supported Student】 Q- 14 【Privately-Financed International Student】 Q- 5	Workplace
7.	 Certificate of business closure Notification form for opening / closing a private business (copy) 	Notification form must have a Tax Office reception stamp	【General · Self-Supported Student】 Q- 14, 15 【Privately-Financed International Student】	Tax Office

			Q- 5	
8.	Employment Insurance Eligibility Certificate (pages1 to 4) (copy)		[General · Self-Supported Student] Q- 16 [Privately-Financed International Student] Q- 7	Public Employment Security Office
9.	Leave Certificate	Work name, name of employees on leave, and period of leave are required	【General · Self-Supported Student】 Q- 16 【Privately-Financed International Student】 Q- 14	Workplace
10.	Documents showing the amount of salary, allowance, etc. paid during the leave period (copy)		【General · Self-Supported Student】 Q- 16 【Privately-Financed International Student】 Q- 14	
11.	A copy of the notice showing the amount and period of the injury and illness allowance		【General · Self-Supported Student】 Q- 18 【Privately-Financed International Student】 Q- 9	
12.	A copy of the Scholarship Employment Notice for direct application (copy)	Notification that shows the scholarship name, receiving period, and receiving amount	【General · Self-Supported Student】 Q- 7 【Privately-Financed International Student】 Q- 15	Scholarship Organization
13.	 Announcement Notice Notification of decision on the subject in charge and the number of hours allocated (Both required) 	TA or RA of Nagoya university will be issued at the time of recruitment	【General · Self-Supported Student】 Q- 10 【Privately-Financed International Student】 Q- 18	Workplace
14.	 Working conditions notice Working time ledger (Both required) 	RA, research assistant, administrative assistant or technical assistants of Nagoya University will be issued at the time of hiring	【General·Self-Supported Student】 Q- 10 【Privately-Financed International Student】 Q- 18	Workplace

15.	Documents showing the amount of hourly wages, number of hours per year, and employment period (copy)	Tutor of Nagoya university or part-time lecturer of other universities	【General · Self-Supported Student】 Q- 10 【Privately-Financed International Student】 Q- 18	Workplace
16.	Health Insurance Card (copy)	Within the expiration date The applicant (and spouse)	[General · Self-Supported Student] Q- 3	
17.	Lease Agreement (copy) Excluding residents of the International Ohmeikan*	 Required place for contractor name, address, rent, contract period In the case of room sharing, the description of the person living together is required For independent livelihoods, the contractor is the applicant (or spouse) 	【General · Self-Supported Student】 Q- 4, 26 【Privately-Financed International Student】 All regardless of the question	
18.	Dependent Deletion Certificate etc.	If the name of the applicant (and spouse) is listed in the dependent column of the parent's Income Certificate, submit it as proof that the parent is out of support.	【General · Self-Supported Student】 Q- 3	
19.	Death Certificate(copy)		【General · Self-Supported Student】 Q- 20, 27	Hospital
20.	Certified copy of Family Register (Extract of Family Register)		【General · Self-Supported Student】 Q- 20, 27	Municipality
21.	 Physical Disability Certificate (copy) Medical Rehabilitation Handbook (copy) Mental Disability Certificate (copy) Atomic Bomb Survivour's Cetiicates (copy) Pollution Medical Notebook (copy) 	Must have name, disability name, grade, notebook number, etc. Within the expiration date	【General · Self-Supported Student】 Q- 22 【Privately-Financed International Student】 Q- 12	Municipality
22.	Documents showing the amount of survivor's pension (survivor's pension transfer notice, etc.)	Most recent at the time of application	【General · Self-Supported Student】 Q- 17, 20 【Privately-Financed International Student】	Japan Pension Service

III. LIST OF REQUIRED DOCUMENTS TO BE SUBMITTED 2. DOCUMENTS

			Q- 8, 10	
23.	Documents that show that you have received a child-rearing allowance (copy) • Life protection receipt	Most recent at the time of application Most recent at the time of	【General · Self-Supported Student】 Q- 20 【Privately-Financed International Student】 Q- 10 【General · Self-Supported	Municipality Municipality
24.	certificate Notification of welfare payment	application	Student Q- 28	Municipanty
25.	Damage (Victim) certificate		【General · Self-Supported Student】 Q- 21 【Privately-Financed International Student】 Q- 11	Municipality
26.	Documents showing the amount of damage (copy)	Quotation or receipt, etc	【General·Self-Supported Student】 Q-21 【Privately-Financed International Student】 Q-11	Repair Company, etc.
27.	Documents that show payment (compensation) of Non-Life Insurance money, etc. (copy)		【General·Self-Supported Student】 Q- 21 【Privately-Financed International Student】 Q- 11	Insurance Company